


FOR YOUR HOME. FOR YOUR OFFICE. FOR YOUR LIFE.

FORKS VALLEY WOODWORKING






Forks Valley Woodworking strictly adheres to the proven craftsmanship they inherited from their ancestors. Dovetail joints, superior mortise and tenon construction, and full-extension drawer slides are just a few of the hallmarks of handcrafted furniture. Our artisans hold themselves to extremely high quality standards. This is displayed in the woods selected, the drying and cutting processes the wood must go through, custom finishes that bring out the natural beauty of the grains and hardware choices offered.

Better Because ...

Our woodworkers believe furniture should be simple, durable, and practical. They add subtle curves, beautiful corbels, graceful turnings and elegant ebony insets to accent these fine works of art. Forks Valley Woodworking ... furniture built to last a lifetime and designed to become cherished heirlooms for generations to come.



© 2016 Forks Valley Woodworking



WOODWORKING

Beautiful, Durable & Versatile

Each style in the Forks Valley collections is unique in its own way and each decorator has many styles from which to choose depending on the effect desired. When reviewing our offerings, please remember that the choice of woods ... oak, cherry, brown maple, hickory or quartersawn white oak enhances the versatility of each style so rustic pieces or more modern pieces can blend well with most any room decor.



Artistically Contrasting graceful arches and boldly tapered legs.



Colbran Historically Charming

combination of rustic tenons, angled legs and beveled tops.





Iconic Arts & Crafts characteristics include mission-style mullions and ornate end design.



SARATOGA

Retro, Metro, Contemporary bevels, bends, circles and shapes created by only the most skilled artisans.



Boulder Creek

Dignified display of bowed legs, arches and ebony inlays.



Ensenada

Vintage Chic profile with modestly ornate legs and beveled door/ drawer fronts.



MANHATTAN MISSION

Eclectically Modern with dentil molding and geometric design details.



Sierra

Architecturally Interesting legs curve strongly away from the body to add a futuristic touch.



Carlisle

Conservatively Avant Garde with arched door inserts and softly splayed legs.



FORKS CONTEMPORARY MISSION

Simply Mission done the Forks Valley way with arched glass door tops and mullions.



Modesto

Dramatically Rustic featuring exposed tenons and tapered block legs.



Victorian

Romantic Revival showcasing fluted columns with bullseye detail and leaded glass.



Centennial

Arts and Crafts Inspired exposed tenons, mullions and subtle detailing.



Hoosier Heritage

Traditionally Timeless decorative feet and inset door arches create a sturdy classic look.



Old Classic Sleigh

Robust and Aristocratic offset bowed fronts, curved legs and solid wood tops.





Symmetrically Pleasing with elements like rope trim, inset drawer fronts and soft curves.



FORKS VALLEY

WOODWORKING

2016

Living Room Occasionals 13
Media Stands, Cabinets & Consoles
Large Media Cabinet Sets
Media Corner Consoles & Hutches85
Bookcases & Stereo Cabinets 91
Home Office & Business Furnishings 103
Glass, Mullions & Hardware Options
Dimensional Details 131

Forks Valley

Woodworking respectfully reserves the right to make changes at any time to prices, materials, specifications, hardware, colors/finishes, models and to discontinue models without notice or obligation. Color reproductions are as close as photographic and print reproduction will allow. All woods and finishes show some degree of variation due to the natural characteristics of wood.

Pieces Available in Each Collection

Boulder Creek Living Room Occasionals14,15

Living Room Occasionals14,15	Living Room Occasionals16, 17
Media Stands / Cabinets38,57	Media Stands / Cabinets40, 41, 58
Large Media Cabinet Sets71	Large Media Cabinet Sets72
Corner Media Consoles86	Corner Media Con./Hut86, 88, 89
Bookcases91, 93, 100	Bookcases93, 94, 100
Home Office110, 112, 113, 121, 122, 127	Home Office110, 112, 114, 120, 123, 124, 127

CENTENNIAL

Bridger Mission

Media Stands	39
Book Cases95, 10)1
Home Office11	1

Living Room Occasionals20, 21 Media Stands / Cabinets......43, 60, 61 Large Media Cabinet Sets73 Corner Media Consoles86

Vassic

FORKS

Media Stands4	5
Corner Media Consoles8	7
Stereo Cabinets10	2

CONTEMPORARY MISSION

Ensenada -

;	Living Room Occasionals24	l, 25
)	Media Stands	46
	Bookcases	96
	Home Office	116

Hoosier Heritage

Media Stands47 Corner Media Consoles87 Bookcases / Stereo Cabinets 97, 101, 102

Living Room Occasionals	26, 27
Media Stands/Cabinets	48, 49
Home Office118,	120, 127

Modes

Living Room O Media Stands / Large Media Cabinet Sets80, 81 Corner Media Con./Hut......88, 90 Bookcases93, 98, 101

Living Room Occasionals	32
Media Stands	54
Home Office110, 1	19

Sierra

Living Room Occasionals	33
Media Stands	54

Ota Classic Steigh

Trtesa

Carlisle

Colbran

Grant

MISSION

MANHATTAN

Living Room Occasionals18, 19

Media Stands / Cabinets......42, 45, 59

Living Room Occasionals22, 23 Media Stands / Cabinets......44, 59 Large Media Cabinet Sets74 Bookcases92 Home Office......115

Media Stands/Cabinets......50, 66

Large Media Cabinet Sets75 ,78, 79

Living Room Occasionals	30,	31
Media Stands / Cabinets	53,	67
Large Media Cabinet Sets		82
Corner Media Con./Hut	88,	89
Bookcases / Stereo Cabinets		99

Victorian

Media Stands/Cabinets......50, 68 Living Room Occasionals34, 35 Kascade

lission

Media Stands	39,	45,	46
Corner Media Consoles			87

to	N
ccasionals28, 29	Me
Cabinets52, 67	Cor

SARATOGA

Artesa

The elegantly rugged look of the Artesa style adds character to any room and fits as easily into a chic, modern condo as in a rustic log home. With arches, corbels and strongly tapered legs, Artesa furniture inspires compliments from all who see it.



Artesa

The Artesa Collection blends rustic contemporary style with rich eclectic undertones created by beautifully tapered legs, corbel accents and arched skirting. This is the perfect choice for active families or elegant entertaining.



Boulder Creek

Gently curved legs, ebony inlays, and arched skirts distinguish the Boulder Creek Collection. This contemporary look adds a touch of warmth and classic style to any entertainment or living room. Hand made by skilled Amish craftsmen, Boulder Creek furniture is available in a choice of sustainably harvested hardwoods.



CENTENNIAL

Arts and Crafts mission characteristics are accented with old fashioned tenons and rich grains of any of four popular hardwoods. In all Centennial pieces, storage is a key feature. Imagine the artful presence of this collection in any room where family and friends gather.



Colbran

Colbran's tapered sides and exposed tenons provide it a unique blend of contemporary and traditional Mission styling. Its strength and durability make it a family-friendly choice that will be used and treasured for decades.





Ensenada's artistic profile adds an elegantly casual air to any room, inviting guests to enjoy the surroundings you've created and inspiring plenty of well-deserved compliments.





The Kascade Collection is identified by an applied slat side design cohesive with its Mission styling. This grouping subtly reflects the taste of its quality-conscious owner while creating an atmosphere of warm welcoming.



Modesto

Blocky tapered legs give the Modesto style an authoritative stance, while exposed joinery and tenons honor its old world roots. Flush inset doors and drawers create a simple, clean, look that allows Modesto furniture to meld with and complement any surroundings.



Ota Classic Steigh

The Old Classic Sleigh style is characterized by rolling shapes and graceful curves on the front with flush-fit drawers and doors. It boldly states its presence in any room it occupies while surrounding its guests with warm acceptance.



FORKS VALLEY WOODWORKING



Better Because...



STANDARDS



⁵/₈" thick dovetailed, full extension, 3¼" deep functional drawers on occasional pieces



Soft close (consealed hinge) doors



Leg Levelers on all legs for easy installation.



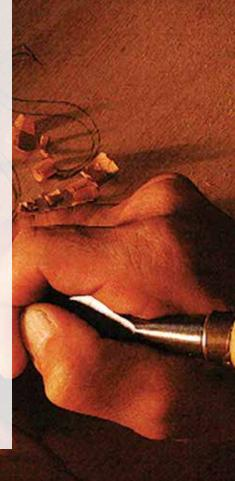
Fully adjustable shelf in enclosed sofa tables



3¹/4" deep recessed storage area under tops of open Lifttop coffee tables with counter weight balance



Solid Hardwood sides and tops on enclosed occasional pieces





From a tasteful accent table to an eye-catching storage solution or display table, Forks Valley has handcrafted the perfect occasional for every space and style...from rustic, to Arts & Crafts, to chic and modern. With so many wood and finish options, each table becomes a customized masterpiece.





Occasional Standard Features

- 4-Sided solid tapered legs
- 1" Solid top
- Beveled, tempered glass top on Forks Valley Artesa glass-top Coffee table
 FVCT-A-GT



Optional Features

None available at this time



End table

Sofa table





Occasional

• Full extension drawers

• 1" Solid top

• 4-Sided solid tapered legs

• Hardware-Wrought Iron drawer pull P-2

section pg-130)

(See Decorative Hardware

Optional

Features

undermount drawers

• Blum, soft close

End table

Boulder Creek

Occasional Standard Features

- Full extension drawers
- 1" Solid top
- Open Lift-top coffee table Recessed storage under top with counter weight
- Hardware 1" Black Knob U (See Decorative Hardware section pg. 130)



Optional Features

- Blum, soft close undermount drawers
- End tables can be made 5" wider



Carlisle

Occasional Standard Features

- Full-extension drawers
- 1" Solid tops
- Open lift-top coffee table recessed storage under top with counterweight
- 1¹/₄" Diameter round wood knob Hardware A-1 (See Decorative Hardware section pg. 130)



Optional Features

- Blum, soft close undermount drawers
- End tables can be made 5" wider





Carlisle

Enclosed Occasional Standard Features

- Soft close (concealed hinge) doors
- Full-extension drawers
- 1" Solid top
- Adjustable shelf in sofa table
- 1¹/₄" Diameter round wood knob Hardware A-1 (See Decorative Hardware section pg. 130)



Optional Features

• End tables can be made 5" wider

Enclosed End table

D

Centennial

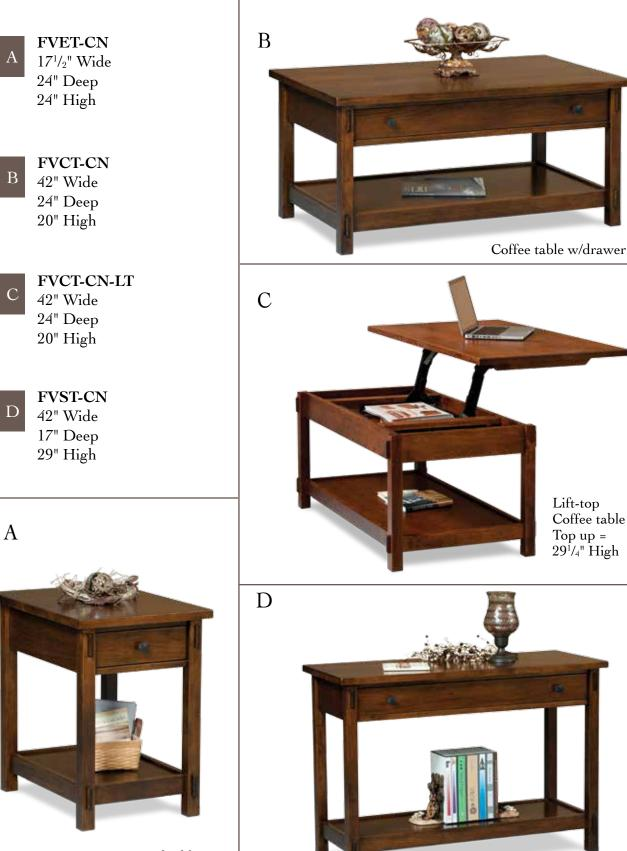
Occasional Standard Features

- Full-extension drawers
- 1" Solid top
- Open lift-top coffee table recessed storage under top with counterweight
- 1" Black square knob hardware R (See Decorative Hardware section pg. 130)




Optional Features

- Blum, soft close undermount drawers
- End tables can be made 5" wider



End table



20" High FVCT-CN-EN-LT 42" Wide 24" Deep 20" High **FVST-CN-EN** 42" Wide 16" Deep 29" High FVET-CN-EN 17¹/₂" Wide 24" Deep 24" High D

FVCT-CN-EN

42" Wide 24" Deep

CENTENNIAL

Enclosed Occasional Standard Features

- Soft close (concealed hinge) doors
- Adjustable shelf in sofa table
- Full-extension drawers
- 1" Solid top
- 1" Black square Knob Hardware R (See Decorative Hardware section pg. 130)



Optional Features

• End tables can be made 5" wider

Enclosed End table

Colbran

Occasional Standard Features

- Full-extension drawers
- 1" Solid top
- Open lift-top coffee table recessed storage under top with counterweight
- 1" Black square Knob Hardware **R** (See Decorative Hardware section pg. 130)




Optional Features

• Blum, soft close undermount drawers



Sofa table



FVCT-CB-EN Colbran 46" Wide 25" Deep 20" High FVCT-CB-EN-LT 46" Wide Enclosed 25" Deep Occasional 20" High Standard Features • Soft close (concealed **FVST-CB-EN** hinge) doors 46" Wide 16" Deep • Adjustable shelf in 29" High sofa table • Full-extension drawers **FVET-CB-EN** • 1" Solid top 21¹/₂" Wide • 1" Black square Knob 25" Deep Hardware **R** 24" High (See Decorative Hardware section pg. 130) D **Optional Features** • End tables can be made 5" wider

Enclosed End table



Occasional Standard Features

- Full extension drawers
- 1" Solid top
- Open Lift-top coffee table Recessed storage under top with counter weight
- Satin Nickel Drawer Pull **T-2** (See Decorative Hardware section pg. 130)



D



Optional Features

- Blum, soft close undermount drawers
- End tables can be made 5" wider



End table







Occasional Standard Features

- Full-extension drawers
- 1" Solid top
- Open lift-top coffee table recessed storage under top with counterweight
- 1" Black square Knob Hardware R (See Decorative Hardware section pg. 130)



Optional Features

- Blum, soft close undermount drawers
- End tables can be made 5" wider





Kascade

Enclosed Occasional Standard Features

- Soft close (concealed hinge) doors
- Adjustable shelf in sofa table
- Full-extension drawers
- 1" Solid top
- 1" Black square Knob Hardware R (See Decorative Hardware section pg. 130)



Optional Features

• End tables can be made 5" wider

Modesto

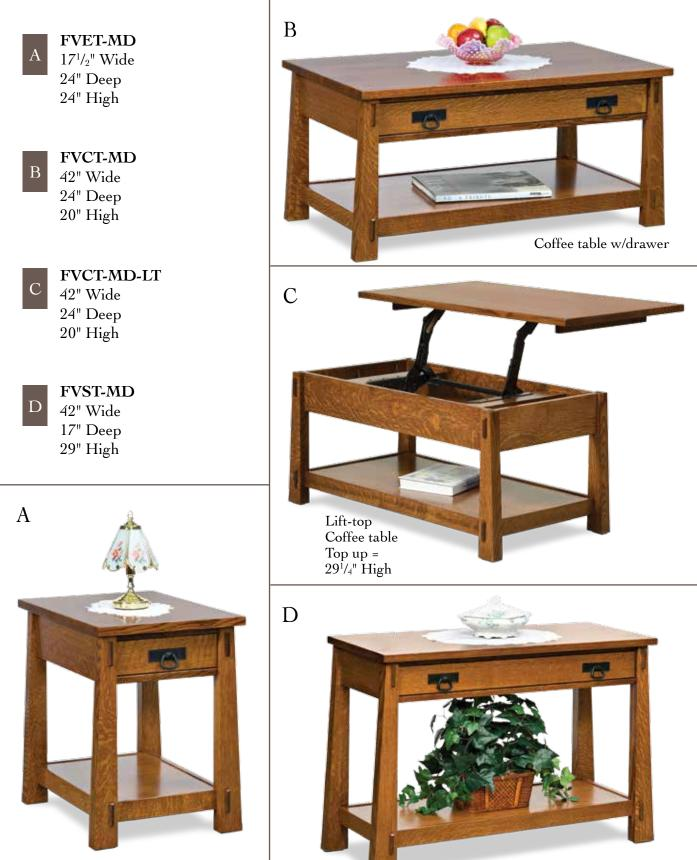
Occasional Standard Features

- Full-extension drawers
- 1" Solid top
- Open lift-top coffee table recessed storage under top with counterweight
- Black drawer pull Hardware L-2 (See Decorative Hardware section pg. 130)



Optional Features

- Blum, soft close undermount drawers
- End tables can be made 5" wider





Modesto FVCT-MD-EN-LT Standard Features **FVST-MD-EN** • Soft close (concealed hinge) doors • Adjustable shelf in sofa table • Full-extension drawers **FVET-MD-EN** • 1" Solid top 17¹/₂" Wide • Black door and drawer pull Hardware L-1 / L-2 (See Decorative Hardware section pg. 130) D **Optional Features** • End tables can be

Enclosed

Occasional

made 5" wider

Enclosed End table

29

Ota Classic Steigh

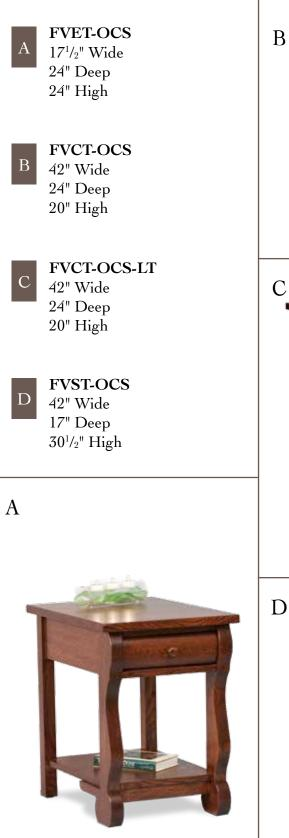
Occasional Standard Features


- Full-extension drawers
- 1" Solid top
- Open lift-top coffee table recessed storage under top with counterweight
- 1¹/₈" Low profile round wood knob Hardware C-1 (See Decorative Hardware section pg. 130)



Optional Features

- Solid adjustable shelf in Forks Valley Old Classic Sleigh Sofa table FVST-OCS
- End tables can be made 5" wider











Otd Classic Steigh

Enclosed Occasional Standard Features

- Soft close (concealed hinge) doors
- Adjustable shelf in sofa table
- Full-extension drawers
- 1" Solid top
- 11/8"-13/4" Low profile round wood knob Hardware C-1, C-2 (See Decorative Hardware section pg. 130)



Optional Features

• End tables can be made 5" wider

Enclosed Sofa table

Enclosed End table

SARATOGA


Occasional Standard Features

- Full-extension drawers
- 1" Solid top
- Curved drawer fronts
- Solid, curved base
- Shown in two tone finish
- Satin Nickel Drawer Pull I-2 (See Decorative Hardware section pg. 130)
- Also available = 42" round coffee table with pedestal base FVCT-42R-ST (not pictured)



Optional Features

• Blum soft close undermount drawers



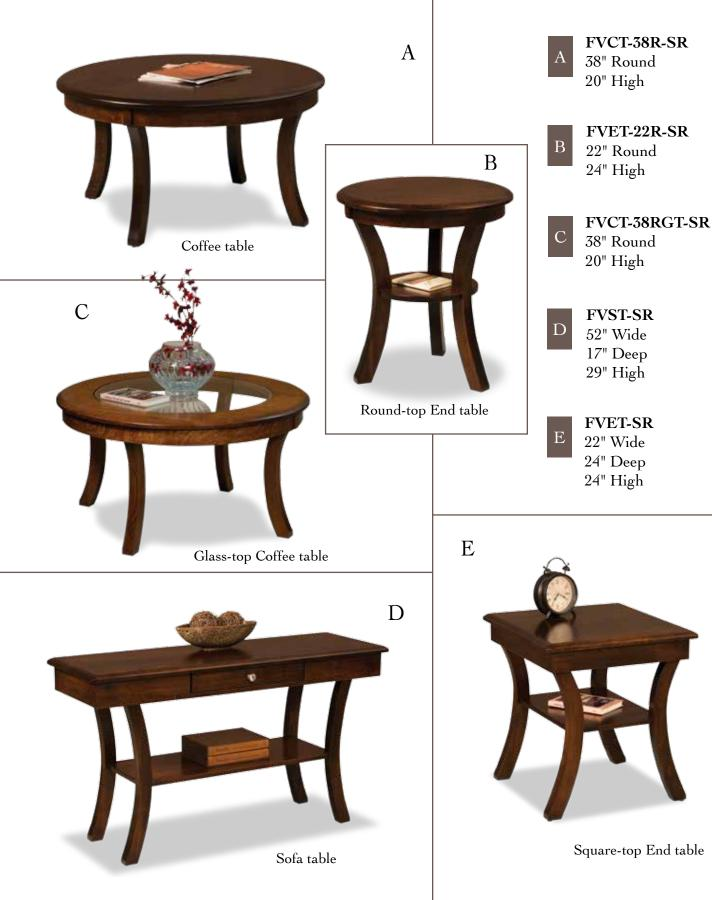
Saratoga also available in single tone finish.





Coffee table w/drawers





Sierra

Occasional Standard Features

- Full-extension drawers
- 1" Solid top
- 11/4" Satin Nickel finish round knob Hardware **O-1**
- Tempered glass on Forks Valley Sierra 38" round glass-top Coffee table
 FVCT-38RGT-SR

151	TAN
	3
G	L S

Optional Features

- Blum, soft close undermount drawers
- Add shelf on coffee table



Occasional Standard Features

- Full-extension drawers
- 1" Solid top
- Open lift-top coffee table recessed storage under top with counterweight
- Weathered Nickel drawer pull Hardware **F-2** (See Decorative Hardware section pg. 130)




Optional Features

• Blum, soft close undermount drawers



Enclosed Occasional









FVET-WL-EN 22" Wide x 24" Deep x 24" High

А

	FVS
B	42"

F**VST-WL-EN** 42" Wide x 16" Deep x 29" High



Enclosed End table



Enclosed Sofa table



Standard Features

- Soft close (concealed hinge) doors
- Full-extension drawers
- 1" Solid top
- Adjustable shelf in sofa table
- Weathered Nickel drawer pull and knob Hardware F-1, F-2 (See Decorative Hardware section pg. 130)



Optional Features

• Blum, soft close undermount drawers

FORKS VALLEY WOODWORKING



Better Because of our Standards and Options

STANDARDS





Leg Levelers on all legs for easy installation.

5/8" Thick dovetailed, full-extension functional drawers



Solid hardwood sides and tops

- All adjustable shelves are made of a top grade hardwood plywood with a solid nosing on front side
- Optional solid shelves available upon request



³/₄" Raceway in back for easy wiring from shelf to shelf in all component areas.

All shelves are fully adjustable.

DVD shelf.



Thick bottoms underneath Media stands (with drawers on bottom) create a dust shield and add sturdiness.

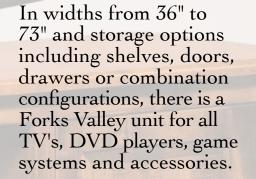
DVD Drop Box for Media Cabinets 5" High x 38" Wide



DVD Boxes or adjustable DVD shelf When adding pocket doores to open TV area with adjustable DVD shelf, DVD shelf changes to DVD drop box and visa versa. When omitting pocket doors, DVD box changes to adjustable



, (aline t (ansol



FORKS VALLEY WOODWORKING







Slim Component Cooling Fan for electronic components comes with controller.

Cooling fan used automatic on/off (88° F) temperature



Option: **4 Heavy-duty Casters** (600 lb. total capacity)

Option: LED Lighting with Dimmable Touch Switch (Warm White)

STANDS | CABINETS | ENTERTAINMENT CENTERS

Artesa

Media Stands

Standard Features

- Smoked glass
- Solid four sides tapered legs
- Smooth sliding track for all doors with simple mechanism for easy removal
- 048 2 adjustable shelves
- **3663-BP, 060-BP, 072-BP** 2 adjustable shelves behind glass doors, 1 each side
- Hardware 1" Wrought Iron Knobs **P-1**



Optional-Features

• Self-positioning, soft-closing sliding doors



FVE-3663-A-BP 63" Wide 19³/4" Deep 36" High

B **FVE-060-A-BP** 63" Wide 19³/4" Deep 30¹/4" High



А











Bridger Mission & Mission Media Stands

Standard Features

- Soft close (concealed hinge) doors
- Smoked glass
- 1 Adjustable shelf behind each door
- 11/4" Square Pyramid wood knob Hardware B-1



A



Optional Features

- Add adjustable shelves
- Add DVD pullout trays behind wood door



FVE-048-M 48" Wide 19³/4" Deep 30¹/2" High

B **FVE-048-BM** 48" Wide 19³/4" Deep 30¹/2" High

> FVE-060-BM-BP 60" Wide 19³/4" Deep 30¹/2" High

See page 133 for dimensional layouts.

Boulder Creek Media Stands

Standard Features

- Curved, reversed panel sides
- Smoked glass
- 032 = Soft close (concealed hinge) doors
- **032** = 1 Adjustable shelf behind each door
- **3663** = 2 Adjustable shelves behind glass door 1 Adjustable shelf behind wood doors
- 060 = 2 Adjustable shelves behind each door
- **3663, 060** = Smooth sliding track for all doors with simple mechanism for easy removal
- 1" Black knob Hardware **U**





Optional Features

- Self-positioning, soft-closing sliding doors
- Blum, soft close undermount drawers



FVE-032-BC-BP 63" Wide 19³/4" Deep 29" High





FVE-3663-BC-BP

63" Wide 19³/4" Deep 36" High





В

С







Boulder Creek Media Stands

Standard Features

- Curved, reversed panel sides
- Smoked glass

А

- 2 Adjustable shelves behind glass doors, 1 each side
- Smooth sliding track for all doors with simple mechanism for easy removal
- 1" Black knob Hardware **U**







Optional Features

• Self-positioning, soft-closing sliding doors





C FVE-072-BC-BP 72" Wide 19³/4" Deep 29" High

B **FVE-060-BC-BP** 63" Wide 19³/4" Deep 29" High

See page 133 for dimensional layouts.

Carlisle Media Stands

Standard Features

- Smoked glass
- 1" Solid top
- Soft close (concealed hinge) doors
- 1¹/4, 1¹/2 Round wood knob hardware A-1, A-2
- A = 2 adjustable shelves behind glass doors, 1 each side
- $\mathbf{B} = 2$ Adjustable shelves behind each door with cord hole in back

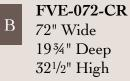


Optional Features

• Blum, soft close undermount drawers



19¾" Deep 29¹/2" High









See page 131 for dimensional layouts.



CENTENNIAL Media Stands

Standard Features

- Soft close (concealed hinge) doors
- 1 Adjustable shelf behind doors
- 1" Solid top

А

- Smoked glass
- 36" high console 2 adjustable shelves behind glass doors
- Hardware 1" Black square knob **R**







Optional Features

• Blum, soft close undermount drawers



- A **FVE032-CN-BP 36**" 60" Wide 19³/4" Deep 36" High
- B FVE-032-CN-BP 60" Wide 19³/4" Deep 29" High



D FVE-072-CN-BP 72" Wide 19¾" Deep 29" High

See page 134 for dimensional layouts.

Colbran Media Stands

Standard Features

- Soft close (concealed hinge) doors
- 1 Adjustable shelf behind doors
- Smoked glass
- 1" Solid top
- Solid tapered sides
- 1" Black square knob





Optional Features

• Blum, soft close undermount drawers



А

С



Arts & Craft Mullion Design detail (MLAC) must specify (no upcharge)

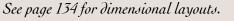
A **FVE-032-CB-BP** 61¹/4" Wide

- 20¼" Deep 29" High
- B **FVE-031-CB** 49¹/4" Wide 20¹/4" Deep 29" High
- C FVE-072-CB-BP 73¹/4" Wide 20¹/4" Deep 29" High





Shown with optional Arts & Craft Mullion Design (MLAC) Must specify (No up-charge)



Classic Media Stand Hardware – 1¹/4" Diameter round wood knob – A1



А

С

Shown with optional Swivel (must specify when ordering) Carlisle Media Stand Hardware – 1¹/4" Diameter round wood knob – **A1**



Hoosier Heritage Media Stand Hardware – 1¹/4" Diameter round wood knob – **A1**

Classic, Carlisle, Mission & Hoosier Heritage Media Stands Standard Features • Soft close (concealed hinge) doors • Adjustable shelf behind door **Optional Features** • Swivel • Change wood doors to smoked glass (Up-charge) FVE-024-C 36" W x 17³/4" D x 29¹/4" H **FVE-024-CR** 36" W x 17³/4" D x 29¹/4" H **FVE-024-M** 36" W x 17¾" D x 29¾" H **FVE-024-HH** 36" W x 17¾" D x 30¾" H Also available in XL Size 43" W

FVE-024-CXL FVE-024-MXL FVE-024-CR-XL FVE-024-HH-XL

See page 131 for dimensional layouts.

Ensenada, Mission & SHAKER Media Consoles

Standard Features

- Soft close (concealed hinge) doors
- 2 Adjustable shelves be hind doors
- Ensenada Hardware 1" Satin Nickel Knob and Satin Nickel Drawer Pull **T-1, T-2**
- Shaker Hardware 1¹/4"Diameter round wood knob **A-1**
- Mission Hardware 11/4" Square pyramid wood knob **B-1**



Optional Features

- Change wood doors to smoked glass
- Blum, soft close undermount drawers

FVE-072-EN

72" Wide 20" Deep 31" High B **FVE-08-M** 48" Wide 17³/4" Deep 40" High

FVE-08-S

48" Wide 18" Deep 39³/4" High

See page **131** for dimensional layouts.



B



Mission Media Console



Shaker Media Console





Shown with optional leaded glass (code LGH) Standard is smoked glass.

Hoosier Heritage Media Stands

Standard Features

- Soft close (concealed hinge) doors
- Smoked glass

А

• 2 Adjustable shelves behind glass doors



63 ¹/2" Media Stand comes with 2 Media trays on each side.



Standard feature

- 2 Adjustable shelves on each end for media storage **FVE-045-HH**
- 1¹/₄" Diameter round wood knob Hardware **A-1**



Optional Features

- Leaded glass options (page 128)
- 1 adjustable shelf on each end of media storage
 FVE-046-HH (No up-charge)



B **FVE-045-HH** 54¹/4" Wide 20¹/2" Deep 31¹/4" High

See page 132 for dimensional layouts.

Kascade Media Stands

Standard Features

- Smoked glass
- 2 Adjustable shelves behind glass doors
- 1 adjustable shelf each side
- Smooth sliding track for all doors with simple mechanism for easy removal
- 1" Black square knob Hardware **R**



Optional Features

B

• Self-positioning, soft- closing sliding doors



А



FVE-060-KS-BP 63" Wide 19³/4" Deep

29" High

FVE-048-KS 48" Wide 19³/4" Deep 29" High



FVE-072-KS-BP 72" Wide 19³/4" Deep 29" High

D

See page 135 for dimensional layouts.













С

В

А

Kascade Media Stands

Standard Features

- 037 = Soft close (concealed hinge) doors
- Smoked glass
- 034 and 037 = 2 Adjustable shelves behind glass doors except 037 which has 1 adjustable shelf behind center door
- 1" Solid top
 - Smooth sliding track for doors with simple mechanism for easy removal on 034 and 060
 - Pullout drawers for storage on both sides on 034
 - 1" Black square knob Hardware **R**



- **Optional Features**
 - Self-positioning, soft-closing sliding doors

FVE-060-KS-BP 36" 63" Wide 19³/4" Deep 36" High

A

С

FVE-037-KS 571/2" Wide 171/4" Deep 35" High

FVE-034-KS-BP B 66" Wide 193/4"Deep 29" High

See page 135 for dimensional layouts.



MANHATTAN MISSION &

Victorian

Media Stands

Standard Features

- Soft close (concealed hinge) doors
- Smoked glass
- 2 Adjustable shelves behind each door
- Victoria Hardware 1¹/₄"-1¹/₂" Diameter round wood knob Hardware A-1, A-2
- Manhattan Mission Hardware 1" Black square knob Hardware R



Manhattan Mission Media Stand



Optional Features

• Blum, soft close undermount drawers



FVE-047-MM-BP 67¹/4" Wide 19³/4" Deep 28¹/4" High





В



Shown with optional leaded glass (code LGM) Standard is smoked glass.

Mission Media Stands

Standard Features

- Soft close (concealed hinge) doors
- Smoked glass
- 2 Adjustable shelves behind glass doors
- 2 Adjustable shelves on each end for media storage
- 1¹/₄" Square wood knob **B-1**



Standard feature



63" Media Stand comes with 2 Media trays on each side.



Optional Features

- Leaded glass options (page 128)
- 1 adjustable shelf on each end of media storage
 FVE-046-M (No up-charge)



FVE-046-M 63" Wide 19³/4" Deep 28¹/2" High

Β

Modesto Media Stands

Standard Features

- Soft close (concealed hinge) doors
- 1" Solid top
- Smoked glass
- 1 Adjustable shelf behind doors
- 36" High console adds 1 shelf behind glass doors
- Black Door pull L-1 & Black Drawer pull L-2



Optional Features

• Blum, soft close undermount drawers

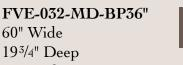






Mullion option, No up-charge -Must specify MLAC

- 60" Wide 19³/4" Deep 36" High
- **FVE-031-MD** В 48" Wide 19³/4" Deep 29" High



FVE-032-MD-BP 60" Wide 19³/4" Deep 29" High

FVE-072-MD-BP D 72" Wide 19³/4" Deep 29" High



D

А

See page 134 for dimensional layouts.







Otd Classic Steigh Media Stands

Standard Features

- Soft close (concealed hinge) doors
- 1 Adjustable shelf behind doors
- 1" Solid top

А

В

- Smoked glass
- 1¹/8"- 1³/4" Low profile round wood knob Hardware **C-1, C-2**





Optional Features

• Blum, soft close undermount drawers

Corner Detail

FVE-031-OCS

48" Wide 20¹/4" Deep 30¹/2" High

FVE-043-OCS-BP 60" Wide 20¹/4" Deep 30¹/2" High

FVE-072-OCS-BP 72" Wide 20¹/4" Deep 30¹/2" High

See page 134 for dimensional layouts.



Media Stands

Standard Features

- Smoked glass
- A= Soft close (concealed hinge) doors
- A= 2 adjustable shelves behind wood doors
- A= Solid curved base, curved drawer fronts
- B= 2 adjustable shelves behind glass door, 1 each side
- B= Smooth sliding track for all doors with simple mechanism for easy removal
- Saratoga Hardware 1¹/4" Satin Nickel knob and Satin Nickel Drawer Pull I-1, I-2
- Sierra Hardware 11/4" Satin Nickel finish round knob O-1





- Self-positioning, soft-closing sliding doors
- Blum, soft close undermount drawers



FVE-3472-ST 72" Wide 21³⁄4" Deep 34" High

FVE-060-SR-BP

63" Wide 20" Deep 29" High







Sliding Door

В





Standard Features

- Soft close (concealed hinge) doors
- 1" Solid top

А

- Smoked glass
- 1 Adjustable shelf behind doors
- Mitered corners on doors & drawer fronts
- Hardware 11/4 round Weathered Nickel Knob, Weathered Nickel drawer pull-F-1 & F-2



Optional Features

• Blum, soft close undermount drawers



FVE-031-WL 48" Wide 20" Deep 30½" High



FVE-032-WL-BP 60" Wide 20" Deep 30½" High

See page 134 for dimensional layouts.



ansi ressed MEDIA

The Forks Valley value-dressed line is moderately priced, yet features the same high-quality construction, hand craftsmanship and attention to style details found in all our solid wood media and entertainment furniture.

Standard Features

- Solid top
- Plywood sides
- 1¼" Diameter Round wood knob A-1
- Available in oak, cherry, hickory, quarter sawn white oak and brown maple

А



DVD opening = 5" high



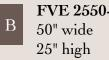
Options

• Change wood doors to glass



FVE-2560-DH

60" wide 25" high $17^{1/2}$ " deep



FVE 2550-DH

 $17^{1/2}$ " deep



TV Entertainment Cabinets & Centers



Artesa

Two-piece Media Cabinet

Standard Features

- Two-piece unit
- Smoked glass
- One adjustable shelf behind wood doors
- Two adjustable shelves behind glass door
- Solid, four sides tapered legs
- Smooth sliding track for all doors with simple mechanism for easy removal
- 1" Wrought Iron knob Hardware P-1



Options

- Self-positioning, soft-closing sliding doors
- LED touch light above shelf in hutch



Boulder Creek

TWO-PIECE MEDIA CABINETS



80" High



В



Shown with Doors open 45" Wide TV Area

FVE-060-BC 63" Wide 19 3/4" Deep 80" High



50" Wide TV area

Standard Features

- 2 Piece unit
- Curved, solid reversed panel sides
- Smoked glass
- 1 Adjustable shelf behind wood doors, 2 Adjustable shelves behind glass door
- Smooth sliding track for all doors with simple mechanism for easy removal
- 2060-BC-Bifold Pocket Doors
- 1" Black knob Hardware U

Options

- LED Touchlight above shelf in Hutch
- Self-positioning, softclosing sliding doors

See page 136 for dimensional layouts.

Carlisle Two-piece MEDIA CABINET



А

В

Standard Features

- Soft close (concealed hinge) doors
- Adjustable shelf above TV
- Two-Piece unit
- Smoked glass
- One adjustable shelf behind wood doors
- Two adjustable shelves behind glass door
- Hardware A-1

Standard Features

- Soft close (concealed hinge) doors
- 2 Piece unit
- Smoked glass
- 1 Adjustable shelf behind each door
- Hardware 1" Black square knob **R**

Options

- LED Touchlight above shelf in hutch
- Blum, soft close undermount drawers





Colbran Two-piece Media Cabinet



Options

A

19¾" Deep 80¾" High

62½" Wide

59

See page 136 for dimensional layouts.

CENTENNIAL

MEDIA ENTERTAINMENT CENTER



See page 137 for dimensional layout.

FVE-05-CN 57¼" Wide 19¾" Deep 59" High

A

Standard Features

- Soft close (concealed hinge) doors
- Bifold pocket doors
- 1 adjustable shelf behind glass doors
- Smoked glass
- 1" Black square knob Hardware **R**



Options

- DVD Drop box
- Omit Bifold pocket doors Note: This adds 7" to TV width



Shown with doors open 45" Wide TV area

CENTENNIAL MEDIA ENTERTAINMENT CENTER



52" Wide TV area

А

FVE-06-CN 79" Wide 19¾" Deep 59" High

Standard Features

- Soft close (concealed hinge) doors
- 5 Adjustable shelves in stereo area
- Hardware 1" Black square knob **R**



Options

- LED Add bifold pocket doors (Note: this deducts 7" from TV width)
- Add adjustable shelf above TV
- Blum, soft close undermount drawers



Shown with optional bifold pocket doors 45" Wide TV Area

See page 137 for dimensional layout.

FORKS Contemporary Mission Media Cabinet

See page 137 for dimensional layout.

FVE-038-FCM 65 1/2" Wide 19 3/4" Deep 68 3/4" High

А

Standard Features

- Bifold pocket doors
- 2-Piece unit
- Smoked glass
- DVD drop box

А

- Top 2 solid 1" tops with bevel
- Solid wood base under TV
- 1¼"Black Nickel knob Hardware **E**



Options

- Omit Bifold pocket doors. Note: This adds 7" to TV width
- Change DVD drop box to DVD compartment under TV (No up charge)



FORKS Contemporary Mission Two-piece Media Cabinet



85 3/4" Wide 19 3/4" Deep 68 3/4" High

Standard Features

- Soft close (concealed hinge) doors
- Bifold pocket doors
- 2 Piece unit
- Smoked glass in upper part of bifold pocket doors
- Clear beveled glass in stereo door with 3 adjustable shelves
- 1¼"Black Nickel knob Hardware **E**



Options

- Omit Bifold pocket doors. Note: This adds 7" to TV width
- Change DVD drop box to DVD compartment under TV (No up-charge)



See page 137 for dimensional layout.

Kascade Two-piece Media Cabinet



Standard Features

- 2 Piece unit
- Adjustable shelf above TV
- 1 Adjustable shelf each side
- 2 Adjustable shelves in center
- Smoked glass
- Smooth sliding track for all doors with simple mechanism for easy removal
- 1" Black square knob Hardware **R**



Options

- LED Touchlight above shelf in hutch
- Self-positioning, soft-closing sliding doors



Hutch detail

A

TWO-PIECE MEDIA CABINETS CAN BE PURCHASED SEPARATELY

FVE-060-KS 63³4" Wide 19³4" Deep 80¹4" High

See page 138 for dimensional layout.

Kascade Two-piece Media Cabinet



See page 138 for dimensional layout.

73¾" High

Standard Features

- 2 Piece unit
- 2060-KS Bifold pocket doors, DVD drop box
- 1 Adjustable shelf each side
- 2 Adjustable shelves in center
- Smoked glass
- Smooth sliding track for all doors with simple mechanism for easy removal
- 1" Black square knob Hardware **R**



Sliding Doors

Optional Features

• Self-positioning, soft-closing sliding doors



50" Wide TV area and standar DVD drop box

MANHATTAN MISSION

Two-piece Home Theater Center



Standard Features

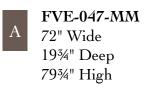
- Soft close (concealed hinge) doors
- Adjustable shelf above TV
- 2 Piece unit
- Smoked glass
- 2 Adjustable shelves behind each glass door
- Fluted doors on top with 4 adjustable shelves for storage on each side
- 1" Black square knob Hardware **R**



Options

- LED Touchlight above shelf in hutch
- Blum, soft close undermount drawers

Standard feature



Modesto Two-piece Media Cabinet



Standard Features

- Soft close (concealed hinge) doors
- 2 Piece unit
- Adjustable shelf above TV
- 1 Adjustable shelf behind each door
- Smoked glass
- Black door and drawer pull Hardware Hdw **L-1, L-2**

See page 138 for dimensional layouts.

Options

• LED Touchlight above shelf in hutch

А

В

• Blum, soft close undermount drawers

FVE-032-MD



Standard Features

- Soft close (concealed hinge) doors
- Adjustable shelf above TV
- 2 piece unit
- Smoked glass
- Adjustable shelf behind each door
- Hardware C-1, C-2

Options

- LED Touchlight above shelf in hutch
- Blum, soft close undermount drawers
 - B **FVE-043-OCS** 60" Wide 20¹/4" Deep 82" High



 $52^{1}\!/_{\!\!4}$ " Wide TV area

Otd Classic Steigh

Two-piece Media Cabinet

Victorian **TWO-PIECE HOME THEATER CENTER**



Standard Features

- Soft close (concealed hinge) doors
- Adjustable shelf above TV
- 2 Piece unit
- Smoked glass
- 2 Adjustable shelves behind each glass door
- Fluted doors on top with 4 adjustable shelves for storage on each side
- 1¼"-1½" Diameter round wood knob Hardware A-1, A-2





Options

- LED Touchlight above shelf in hutch
- Blum, soft close undermount drawers

FVE-047-VS 69¾" Wide 19¾" Deep 79¾" High

MEDIA Jarge (aline 1 Nota

1.4

What sophisticated work of art should grace the wall of a large living room, a spacious family room or any other room needing an exceptional focal point? A Forks Valley wall unit is the perfect answer. Bonuses include lots of storage, room for displaying treasures, and the warm beauty of solid wood.

FORKS VALLEY WOODWORKING



Better Because of our Standards and Options

STANDARDS



Dimmable LED Touchlighting on all lights (warm white)



Leg Levelers on all legs for easy installation.



Soft Close (concealed hinge) doors



OPTIONS



Add 5" high DVD compartment to wall unit consoles on FVE-049, 051 Note: This adds 6¾" height to console, must specity when ordering



Extra adjustable shelf below bridge on FVE-049, 051, 058 Must specify when ordering





Sliding back panel on console for easy wiring access. **12" High x 24" Wide.** Must Specity



4 Heavy-duty Casters (600 lb. total capacity) on wall unit consoles FVE-049,051,058

Artesa 3-Piece Wall Unit



Standard Features

- Soft close (concealed hinge) doors
- LED Touch lighting with 6 adjustable glass shelves
- Leg levelers
- Cord hole in each side cabinet
- Adjustable shelf with touch lighting above TV area
- 1 Adjustable shelf behind each bottom door
- Smoked glass in center piece door
- When going wider, side doors get wider, glass doors stay the same
- Hardware = P-1



Options

For all options, see page 70

- Center unit only
- Make center unit into 2 piece
- Bifold pocket doors on TV area only (36½" TV height, open above TV area) Note: This takes 7" away from TV width

See page 139 for dimensional layout.



FVE-193-A Center unit is available in 4 different increments: 45¹/₂" Wide | 50¹/₂" Wide 55¹/₂" Wide | 60¹/₂" Wide *Please specify when ordering*



FVE-191-A Note: When ordering center piece only – use FVE -191-A

Boulder Creek 6-Piece Wall Unit WITH ADJUSTABLE BRIDGE





Unit can be ordered in 5 different increments: 45¹/₂" wide | 50¹/₂" wide | 55¹/₂" wide 60¹/₂" wide | 68¹/₂" wide *Please specify <u>width</u> when ordering*

Standard Features

- Soft close (concealed hinge) doors
- LED Touch lighting in bridge and side cabinet with 6 adjustable glass shelves
- Console included
- Cord hole in each side cabinet
- Full hanging back behind TV area
- Adjustable shelf below bridge
- Curved, solid reversed panel sides
- Console bolted to side cabinet
- Leg levelers
- 1" Black knob Hardware **U**

Options

See page 70 for all options



Console Standard Features

- Soft close (concealed hinge) doors
- 1 Adjustable shelf behind each door
- Smoked glass
- Leg levelers
- When going wider, side doors get wider, glass doors stay the same

Console Options • Heavy duty casters

See page 140 for dimensional layout.

CENTENNIAL OPEN 3-PIECE WALL UNIT



Standard Features

- Soft close (concealed hinge) doors
- All pieces finished on all 3 sides for free standing option
- LED Touch lighting in side cabinets with 4 adjustable glass shelves (Tempered)
- 1 adjustable shelf behind each door
- Smoked glass in console unit
- Leg levelers on all pieces
- 1" Black square knob Hardware **R**

A

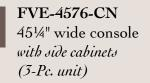
В

В





FVE-5776-CN-SC Free standing side cabinet only



73

Colbran 3-Piece Wall Unit



Standard Features

- Soft close (concealed hinge) doors
- LED Touch lighting with 6 adjustable glass shelves
- Leg levelers
- Cord hole in each side cabinet
- Adjustable shelf with touch lighting above TV area
- 1 adjustable shelf behind each bottom door
- Smoked glass in center piece door
- When going wider, side doors get wider, glass doors stay the same
- $Hdw = \mathbf{R}$



Options

For options, see page 70

- Center unit only
- Make center unit into 2 piece
- Bifold pocket doors on TV area only (361/2" TV height, open above TV area) Note: This takes 7" away from TV width

See page 141 for dimensional layout.



FVE-193-CB

Center unit is available in 4 different increments: $45^{1}/_{2}$ " Wide | $50^{1}/_{2}$ " Wide $55^{1}/_{2}$ " Wide | $60^{1}/_{2}$ " Wide Please specify when ordering



FVE-191-CB Note: When ordering center piece only – use FVE -191-CB



B

MANHATTAN MISSION 3-PIECE WALL UNIT



Standard Features

- Soft close (concealed hinge) doors
- LED Touch lighting with 6 adjustable glass shelves
- Leg levelers
- Cord hole in each side cabinet
- Adjustable shelf with touch lighting above TV area
- 2 Hidden full-extension drawers behind bottom door on both side cabinets
- 1" Black square knob Hardware **R**



Options

For all options, see page 70

- Make center unit into 2 piece
- Bifold pocket doors on TV area only (36½" TV height, open above TV area) Note: This takes 7" away from TV width



Hidden drawers on each side cabinet Standard Feature

See page 141 for dimensional layout.



FVE-193-MM Center unit is available in 4 different increments: 45¹/₂" Wide | 50¹/₂" Wide 55¹/₂" Wide | 60¹/₂" Wide *Please specify when ordering*



FVE-191-MM Note: When ordering center piece only – use FVE -191-MM



B

Hoosier Heritage 6-Piece Wall Unit with Adjustable Bridge





FVE-049-HH with console

Unit can be ordered in **5 different increments:** 45¹/₂" wide | 50¹/₂" wide | 55¹/₂" wide 60¹/₂" wide | 68¹/₂" wide Please specify width when ordering

Standard Features

- Soft close (concealed hinge) doors
- LED Touch lighting in bridge and side cabinet with 6 adjustable glass shelves
- Console included
- Cord hole in each side cabinet
- Includes full hanging back behind TV area
- Adjustable shelf below bridge
- Console bolted to side cabinet
- Leg levelers
- 1¼" Oil rubbed bronze knob and Oil rubbed bronze drawer pull Hardware S-1, S-2

Options

See page 70 for all options



Console Standard Features

- Soft close (concealed hinge) doors
- 1 Adjustable shelf behind each door
- Smoked glass
- Leg levelers
- When going wider, side doors get wider, glass doors stay the same

Console Options • Heavy duty casters

See page 142 for dimensional layout.

Hoosier Heritage 8-Piece Wall Unit with Adjustable Bridge and Optional Side Corner Cabinets



Standard Features

- Soft close (concealed hinge) doors
- LED Touch Lighting in bridge and side cabinets
- 6 Adjustable glass shelves
- Adjustable shelf below bridge
- Console included
- Cord hole in each side cabinet
- Full hanging back behind the TV area
- Console bolted to side cabinet
- Leg levelers
- 1¹/₄" Oil rubbed bronze knob and Oil rubbed bronze drawer pull Hardware S-1, S-2



Options See page 70 for all options

FVE 049-HH with console

Unit can be ordered in **5 different increments:** 45¹/₂" wide | 50¹/₂" wide | 55¹/₂" wide 60¹/₂" wide | 68¹/₂" wide Please specify width when ordering

See page 142 for dimensional layout.

MANHATTAN MISSION

6-PIECE WALL UNIT WITH Adjustable Bridge





FVE-049-MM with console

Unit can be ordered in 5 different increments: 45¹/₂" wide | 50¹/₂" wide | 55¹/₂" wide 60¹/₂" wide | 68¹/₂" wide *Please specify <u>width</u> when ordering*

Standard Features

- Soft close (concealed hinge) doors
- LED Touch Lighting in bridge and side cabinets
- 6 Adjustable glass shelves
- Adjustable shelf below bridge
- Console included
- Cord hole in each side cabinet
- Includes full hanging back behind TV area
- Console bolted to side cabinets
- Leg levelers
- 1" Black square knob Hardware **R**

Options

See page 70 for all options



Console Standard Features

- Soft close (concealed hinge) doors
- 1 Adjustable shelf behind each door
- Smoked glass
- Leg levelers
- When going wider, side doors get wider, glass doors stay the same

Console options • Heavy duty casters

See page 142 for dimensional layout.

MANHATTAN MISSION

8-Piece Wall Unit with Adjustable Bridge and Optional Side Corner Cabinets



Standard Features

- Soft close (concealed hinge) doors
- LED Touch Lighting in bridge and side cabinets
- 6 Adjustable glass shelves
- Adjustable shelf below bridge
- Console included
 - Cord hole in each side cabinet
- Includes full hanging back behind TV area
- Console bolted to side cabinets
- Leg levelers
- 1" Black square knob Hardware **R**



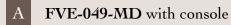
Options See page 70 for all options

See page 142 for dimensional layout.

Unit can be ordered in 5 different increments: 45¹/₂" wide | 50¹/₂" wide | 55¹/₂" wide 60¹/₂" wide | 68¹/₂" wide *Please specify <u>width</u> when ordering*

Modesto 6-Piece Wall Unit with Adjustable Bridge





Unit can be ordered in **5** different increments: 45¹/₂" wide | 50¹/₂" wide | 55¹/₂" wide 60¹/₂" wide | 68¹/₂" wide Please specify width when ordering

Standard Features

- Soft close (concealed hinge) doors
- LED Touch lighting in bridge and side cabinet with 6 adjustable glass shelves
- Console included
- Cord hole in each side cabinet
- Full hanging back behind TV area
- Adjustable shelf below bridge
- Console bolted to side cabinet
- Leg levelers

Hdw = **L-1**, **L-2**

Options See page 70 for all options



Console Standard Features

- Soft close (concealed hinge) doors
- 1 Adjustable shelf behind each door
- Smoked glass
- Leg levelers
- When going wider, side doors get wider, glass doors stay the same

Console Options • Heavy duty casters

See page 143 for dimensional layout.

Modesto 6-Piece Wall Unit with Adjustable Bridge and Angled Side Cabinets



FVE-051-MD with console

See page 144 for dimensional layout.

Unit can be ordered in **5** different increments: 45¹/₂" wide | 50¹/₂" wide | 55¹/₂" wide 60¹/2" wide | 68¹/2" wide Please specify width when ordering

Standard Features

- Soft close (concealed hinge) doors
- LED Touch Lighting in bridge and angled side cabinets
 - 6 Adjustable glass shelves
 - 1 Adjustable shelf behind wood door
 - Adjustable shelf below bridge
 - Console included
 - Cord hole in each side cabinet
 - Full hanging back behind TV area
 - Console bolted to side cabinet
 - Leg levelers
 - Black door pull and Black drawer pull Hardware L-1, L-2

Options See page 70 for all options



Console Standard Features

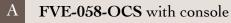
- Soft close (concealed hinge) doors
- 1 Adjustable shelf behind each door
- Smoked glass
- Leg levelers
- When going wider, side doors get wider, glass doors stay the same

Console Options

• Heavy duty casters

Ota Classic Steigh 6-Piece Wall Unit WITH ADJUSTABLE BRIDGE





Unit can be ordered in **5 different increments:** 45¹/₂" wide | 50¹/₂" wide | 55¹/₂" wide 60¹/₂" wide | 68¹/₂" wide Please specify width when ordering

Standard Features

- Soft close (concealed hinge) doors
- LED Touch lighting in bridge and side cabinet with 6 adjustable glass shelves
- Adjustable shelf below bridge
- 1 adjustable shelf behind wood doors
- Leg levelers
- Console included
- Cord hole in each side cabinet
- Full hanging back behind TV area
- 1¹/₈" 1³/₄" Low profile round wood knob Hardware C1, C2



Options See page 70 for all options

Console Standard Features

- Soft close (concealed hinge) doors
- 1 Adjustable shelf behind each door
- Smoked glass
- Leg levelers
- When going wider, side doors get wider, glass doors stay the same

Console Options

• Heavy duty casters

See page 143 for dimensional layout.

Dictorian 3-Piece WALL UNIT



Α

FVE-193-VS

Center unit is available in 4 different increments: $45^{1}/_{2}$ " Wide | $50^{1}/_{2}$ " Wide $55^{1}/_{2}$ " Wide | $60^{1}/_{2}$ " Wide Please specify when ordering



FVE-191-VS Note: When ordering center piece only – use FVE -191-VS

> Bifold pocket door option



Standard Features

- Soft close (concealed hinge) doors
- LED Touch lighting with 6 adjustable glass shelves
- Leg levelers
- Cord hole in each side cabinet
- Touch lighting above TV area
- 2 Hidden, full-extension drawers behind bottom door on both side cabinets
- 1 1/4" Diameter round wood knob Hardware A-1



Options

For all options see page 70

- Make center unit into 2 piece
- Bifold pocket doors on TV area only (36½" TV height, open above TV area) Note: This takes 7" away from TV width





Hidden drawers on each side cabinet, Standard Feature


В

See page 141 for dimensional layout.

FORKS VALLEY WOODWORKING



Better Because...



STANDARDS





5/8" Thick dovetailed, full-extension functional drawers

Leg Levelers on all legs for easy installation.



³/4" Raceway in back for easy wiring from shelf to shelf in all component areas. All shelves are fully adjustable.



Solid hardwood sides and tops



MEDIA orner Consoles



-utches

Specially made to maximize often wasted space in corners and enhance the features of the room in which it is placed, a Forks Valley corner stand, cabinet or hutch displays (or hides) your entertainment equipment in style.





Artesa

Corner Media Console

A

Standard Features

- **2956** = Soft close (concealed hinge) doors with 1 Adjustable shelf
- **3060** = Doors on smooth sliding track with simple mechanism for easy removal with 2 adjustable shelves
- Smoked glass
- Hardware:
 - Boulder Creek = 1" Black knob **U** Centennial = 1" Black square knob **R**



Boulder Creek

Corner Media Console

В



CENTENNIAL

Corner Media Console

Options

- Self-positioning, soft-closing door
- Blum, soft close undermount drawers



FVE-2956-BC

B 56¹/₄" Wide 19³/₄" Deep 29" High

C FVE-2956-CN 56¹/₄" Wide 19³/₄" Deep 29" High

See page 145 for dimensional layout.

С



Classic

CORNER MEDIA Console

А

Standard Features

- Soft close (concealed hinge) doors
- 1 Adjustable shelf behind doors
- Hardware: Classic and Hoosier Heritage -1¼" Diameter round wood knob A-1, Mission – 1¼" Square pyramid wood knob B1



• Change wood doors to smoked glass (up-

Hoosier Heritage

Corner Media Console

Shown with optional swivel В (Must specify when ordering)

FVE 033 C 48³/₄" Wide 22" Deep 29¼" High

• Available in XL = 56" wide

Options Swivel

charge)

FVE-033-CXL 56" Wide 22" Deep 29¼" High



FVE-033-HHXL **FVE-033-HH** 56" Wide 22" Deep 30¾" High 30¾" High

FVE-033-M 48³/₄" Wide 22" Deep 29¼" High

FVE-033-MXL 56" Wide 22" Deep 29¼" High



Mission CORNER MEDIA

CONSOLE



Boulder Creek

Corner Media Console

А

Standard Features

- 1 Adjustable shelf behind right wood door and glass door
- Smoked glass
- All doors on smooth sliding track with simple mechanism for easy removal
- Hardware: Old Classic Sleigh = 1¹/₈"-1³/₄" Low profile round wood knob C-1, C-2 Modesto = Black door pull and Black drawer pull L-1, L-2 Boulder Creek = 1" Black knob U



Modesto

Corner Media Console



Options

- Self-positioning, soft-closing sliding door
- Blum, soft close undermount drawers

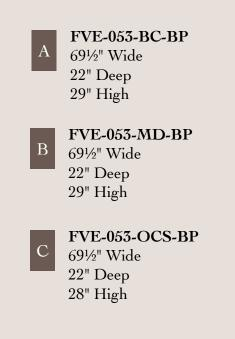
В

С



Ota Classic Steigh

Corner Media Console




See page 145 for dimensional layout.

2-Piece Corner Media Console with Hutch

Boulder Creek





Otd Classic Steigh

A

Standard Features

- 1 Adjustable shelf above TV area
- 1 Adjustable shelf behind right wood and glass door
- Smoked glass
- All doors on smooth sliding track with simple mechanism for easy removal
- 2-Piece unit
- Hardware: Old Classic Sleigh = 1¹/₈"-1³/₄" Low profile round wood knob **C-1, C-2** | Boulder Creek = 1" Black knob **U**

Options

А

- LED Touchlight above TV area
- Self-positioning, soft-closing sliding doors
- See page 146 for dimensional layout.

FVE-053-BC 69½" Wide 22" Deep 80" High



Modesto 2-Piece Corner Media Console with Hutch



See page 146 for dimensional layout.

Standard Features

- 1 Adjustable shelf above TV area
- 1 Adjustable shelf behind right wood and glass door
- Smoked glass
- All doors on smooth sliding track with simple mechanism for easy removal
- 2-Piece unit
- Black door pull and Black drawer pull Hardware **L1, L2**



Options

- LED Touchlight above TV area
- Self-positioning, self-closing sliding doors

A **FVE-053-MD** 69½" Wide 22" Deep 81" High



Bookcases & Stereo Cabinets

Like the printed volumes and decorative items they lovingly display, bookcases by Forks Valley beautifully reflect the taste of their owners. In addition, our stereo cabinets provide a stylish and durable way to protect valuable equipment.

С

rtesa





Standard Features

- Soft close (concealed hinge) doors on FVB-010-A
- Drilled for adjustable shelves behind wood doors on FVB-010-A
- 4 adjustable shelves, 1 with plate groove on **010-A**
- Shelves are 11½" deep

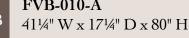
- 5466 = Self positioning, soft close sliding glass doors with leaded and antique glass, 8 adjustable shelves, 2 with plate groove
- 1" Wrought iron knob P-1

Options

В

- Clear glass in 5466
- No doors on **5466**





FVB-5466-A 54" W x 17¹/4" D x 66" H

Also available: FVB-011-A-5ft. – 41¹/₄" W x 17 1/4" D x 60" H 4 Shelves 1 with Plate Groove

Colbran & Craftsman





Standard Features

- Book area = 12½" H, 11½" D
- Leaded Glass Standard feature
 Colbran = LGCB
 Craftsman = LGCM
- Hardware Colbran = 1" Black square knob Hardware - R Craftsman = 1¼" Black square Stickley Mission Knob Hardware – X-1



Options

- Switch Leaded patterns or clear, beveled glass No Up-charge
- Clear glass



B **FVBR-4DR-CM** 40¹/₄" wide 15" deep 64¹/₄" high



Colbran handcrafted leaded glasswork. Antique glass enhanced with beveled glass, wispy amber, mission caramel and red accent pieces. Code = LGCB



B

Craftsman handcrafted leaded glasswork. Seedy glass enhanced with champagne and earth wine accent pieces. Code = LGCM

Artesa, Boulder Creek & Modesto BARRISTER BOOKCASES





Standard Features

- Book area= 121/2"H, 111/2"D
- Leaded Glass Standard feature Artesa = LGAC Boulder Creek = LGTU Modesta = LGMD

Options

• Hardware – Artesa= 1"

Boulder Creek= 1"

Black square knob **R**

Black knob **U**

Modesto= 1"

Wrought Iron knob P-1

- Switch Leaded patterns or clear, beveled glass – No Up-charge
- Clear glass



Standard Feature: Doors slide smoothly into cabinet with roller glides




FVBR-4DR-MD 37¹/₂" W x 14¹/₂" D x 63¹/₂" H

FVBR-4DR-A 40³/₈" Wx 15¹/₄" D x 67¹/₄" H

FVBR-4DR-BC 39¼" W x 16" D x 63½" H

Boulder Creek BOOKCASES



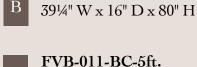





- **B & C =** 4 adjustable shelves, 1 with plate groove
- Shelves are 11½" deep

- Soft close (concealed hinge) doors
- Drilled for adjustable shelves behind wood doors on **FVB-010-BC**
- 1" Black knob Hardware U





Bridger Mission BOOKCASES





Standard Features

- A&B = 4 adjustable shelves, 1 with plate groove
- Shelves are 111/2" deep
- Soft close (concealed hinge) doors

- Drilled for adjustable shelves behind wood doors on **FVB-010-BM**
- Hardware = 1¼" Square pyramid knob **B1**

Options

Glass doors with mullion



Optional Glass Doors



 FVB-011-BM-5ft

 39" W x 14¾" D x 60¾" H

FVB-011-BM-4ft 39" W x 14¾" D x 48" H

Also available: FVB-011-BM-6ft – 39" W x 14^{3} /4" D x 72" H 5 Shelves, 1 with plate groove

Ensenada

BOOKCASES







Standard Features

- 4 adjustable shelves, 1 with plate groove on 010-EN
- Shelves are 11¹/₂" deep
- Soft close (concealed hinge) doors
- Drilled for adjustable shelves behind wood doors on FVB-010-EN
- 1" Satin nickel knob T-1
- 5466 = Self positioning ,soft close, sliding glass/wood doors with antique glass, 8 adjustable shelves, 2 with plate groove

Options

- Clear glass in **5466**
- No doors on **5466**

FVB-010-EN

- 42¼" W x 14¾" D x 80" H
- FVB-011-EN-6ft 42¼" W x 14¾" D x 72" H
- В
- FVB-5466-EN 54" W x 16" D x 66" H

Hoosier Heritage BOOKCASES



Standard Features

- A & B = 4 adjustable shelves, 1 with plate groove
- Shelves are $11^{1/2}$ " deep
- Soft close (concealed hinge) doors
- Drilled for adjustable shelves behind wood doors on FVB-010-HH
- 1 1/4" Diameter round wood knob Hardware A1

Options

• Glass doors with mullion



Also available: FVB-011-HH-6ft – 37"W x $14^{3}/_{4}$ "D x $71^{3}/_{4}$ "H 5 Shelves, 1 with plate groove

Modesto BOOKCASES





Standard Features

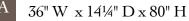
- Soft close (concealed hinge) doors
- 4 adjustable shelves, 1 with plate groove = FVB-010
- Shelves are 11½" deep
- Drilled for adjustable shelves behind wood doors on **FVB-010**
- Black door pull Hardware L-1
- 5466 = Self positioning ,soft close, sliding glass/wood doors with clear glass, 8 adjustable shelves, 2 with plate grooves

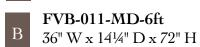


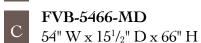
Options

• No doors on **5466**

FVB-010-MD







Also available: **FVB-011-MD-5ft.** – 36" W x 14 1/4" D x 60" H 4 Shelves 1 with Plate Groove

Otd Classic Steigh BOOKCASES



Standard Features

- A & B = 4 adjustable shelves, 1 with plate groove
- Shelves are $11^{1/2}$ " deep
- Soft close (concealed hinge) doors
- Drilled for adjustable shelves behind wood doors on 010-OCS

B

• HDW= C2



• Glass doors

-



С

Optional Glass Doors



A **FVE-011-OCS-5ft** 36" Wide 16" Deep 60³/₄" High

B **FVE-010-OCS** 36" Wide 16" Deep 78" High

C FVE-011-OCS-6ft 36" Wide 16" Deep 72" High

Artesa & Boulder Creek Double Bookcases – One-Piece Units



Bridger Mission, Hoosier Heritage & Modesto DOUBLE BOOKCASES - ONE-PIECE UNITS



Optional Glass Doors

STEREO CABINETS

Ota Classic Sleigh Hoosier Heritage Mission







D

В

Е



Vassic

Standard Features

FVE-026-OCS

- Soft close (concealed hinge) doors
- 5 Adjustable shelves
- Smoked glass
- Hardware = C-2

FVE-026-C & FVE-026-M

- Soft close (concealed hinge) doors
- 4 Adjustable shelves
- Smoked glass
- Classic Hardware = A1 Mission Hardware = **B1**

FVE-027-OCS, FVE-027-HH & **FVE-027-M**

- Soft close (concealed hinge) doors
- 3 Adjustable shelves
- Smoked glass
- Old Classic Sleigh Hardware = C-1, C-2
- Hoosier Heritage Hardware = A-1, A-2
- Mission Hardware = **B1**

See page 147 for dimensional layouts.

FVE-027-OCS 24 1/4" W x 20 1/4" D x 61" H FVE-026-OCS 24 1/4" W x 20 1/4" D x 60 3/4" H **FVE-027-HH** 26 1/2" W x 19" D x 60" H FVE-026-M 26 3/4" W x 17 3/4" D x 48 3/4" H FVE-027-M 24 1/2" W x 18" D x 60" H FVE-026-C 27 1/4" W x 18" D x 45 3/4" H




Home Office & Business Purnishings

Unmatched comfort, maximum functionality, heirloom-quality construction, natural hardwood grains enriched by a choice of fine finishes and artisan styling true to the Mission, Arts & Crafts or Modern designs perfected by traditional woodworkers...this is office furniture the Forks Valley way ... your way.

DESKS | FILE CABINETS

Artesa Office Collection

Looking at the Artesa office, you might think it is simply striking...and it is...but it is so much more. Writing pullouts, deep file drawers, an optional keyboard drawer and thoughtfully planned storage space all work together to add organization and efficiency to your personal work environment.



Colbran Office Collection

Dream. Plan. Communicate with the chaotic outside world. Inside, you'll be working in a grounded, stress-free environment when you add Colbran furniture to your home or office.





Whether catching up on household finances or working on a big project with a tight deadline, Ensenada office furniture, with its clean, graceful lines, inspires relaxed productivity.





Form and function found the best possible balance in the Kascade office. Uniquely artful details like corbels and applied slats create a new twist on the classic Mission style. Subtly designed accommodations for modern office electronics are also built in.



What do you want your workspace to say about you? That quality is a priority to you? That you sweat the details? That the style best suited to your taste is simple yet stately? If so, the Victorian Wrap-Around Desk is the perfect choice for your home or business office.




FORKS VALLEY WOODWORKING



Better Because of our Standards and Options

STANDARDS



Dimmable LED strip lighting in work area and open shelf area is standard on all hutch tops



All Wood File Rails built into drawer box



⁵/⁸" Thick dovetailed, full extension functional drawers



1" Thick solid wood pullout work space 14" wide and 17" deep



Leg Levelers on all legs for easy installation.

OPTIONS





Organizer tray in pencil drawer



2" Wooden grommets in any desk top - must specify where



Blum Soft close undermount slides on drawers



Keyboard pullout drawer on any desk 21"w \times 15" D \times 21/2" H




Dimmable LED strip lighting under desktop on 3365 desks

Kneehole Area = Add 5" tp kneehole width, this adds 5"to overall desk width (standard kneehole is $24\frac{1}{2}"$ width, 25" high)



Double USB port charging station with black non/slip mat inside pencil drawer on any desk

WRITER'S DESKS



Standard Features

- **B** = Ebony inlays in BC
- Kneehole = 24¹/2" W
- Pencil Drawer
- A = Solid, 4 sided tapered legs
- C = Solid, curved base, curved drawer fronts
- Boulder Creek = 1" Black knob **U** Artesa = Wrought Iron drawer pull **P-2** Saratoga = Satin Nickel drawer pull **I-2**




Options

110



- A **FVD-2252-A** 52" Wide 22" Deep 31" High
- B FVD-2252-BC 52" Wide 22" Deep 31" High
- C FVD-3060-ST 60" Wide 30" Deep
 - 31" High



Boulder Creek





Bridger Mission & Craftsman Desks





Finished back side



А

Standard Pullouts on desk

Standard Features

- **BM =** Kneehole = 24½" wide with Pencil drawer
- BM = 2 Drawers on right side
- BM = Pullout on top, each side
- BM = 1 File Drawer on left side (to look like 2 drawers)
- Hardware Bridger Mission and Craftsman = Black Stickley Mission Drawer Pull **X-2**




Options
• See page 109 for all options

FVD-3065-BM 65" Wide 30" Deep 31" High

B FVD-3065-CM 65" Wide 30" Deep 31" High







Standard Features

- BC= Ebony inlays
- Kneehole = 24½" wide with Pencil drawer
- 1 File drawer
- Pullout on top, above drawers
- Hardware Artesa = Wrought Iron drawer pull P-2 Boulder Creek = 1" Black knob U Kascade = 1" Square Black knob R



Options

See page 109 for all options

A **FVD-2849-A** Unfinished back 49½" Wide 28¼" Deep 31" High

B FVD-2849-BC Unfinished back 49" Wide 27½" Deep 31" High



Boulder Creek



C

В

Kascade

CITES DESKS AND FILING CABINETS



Standard Features

- Solid, 4 sided tapered legs
- Kneehole = $24\frac{1}{2}$ " wide with Pencil drawer
- 2 File drawers
- Pullout on top, each side
- Wrought Iron drawer pull Hardware P-2

Options

• See page 109 for all options

FVD-2865-A Unfinished back

65 "Wide 28 1/4" Deep 31" High

FVD-3365-A Finished back, curved top 65" Wide 33" Deep

31" Hide

В

D


FVF-2DWR-A Unfinished back

24¼" Wide 28¼" Deep 31" High

С

FVF-2DWR-A-F

Finished back 24¼" Wide 30" Deep 31" High





Boulder Creek

С

Desk Standard Features

B

- Ebony inlays
- 2 File drawers
- Kneehole = 24-1/2" W x 25" H
- Pencil Drawer
- Curved, solid reversed-panel sides
- Pullout on top of each side
- 1" Black knob Hardware **U**

See page 148 for dimensional layout.

Hutch Standard Features

- Soft close (concealed hinge) doors
- Dimmable LED Touchlighting (warm white) in work area and open shelf area

А

- 2 Adjustable shelves behind wood door
- Adjustable glass shelf in center

Options

• See page 109 for all options

FVD-2865-HT-BC 2 pc., desk base &

hutch top 65" Wide 27½" Deep 79¾" High

A

В

E

FVD-2865-BC

Unfinished back 65" Wide 27½" Deep 31" High

FVD-3365-BC Finished back, inlays, curved top 65" Wide 33" Deep 31" High

FVF-2DWR-BC

- Unfinished back 23" Wide 28" Deep 31" High
 - FVF-2DWR-BC-F Finished back 23" Wide
 - 30" Deep
 - 31" High

114

Colbran Desks and Filing Cabinets



Standard Features

- Kneehole = 24½" wide with Pencil drawer
- 2 File drawers
- Pullout on top, each side
- Solid tapered sides
- 1" Black Square knob **R**



A FVD-2865-CB Unfinished back 67" Wide 28¼" Deep 31" High

B FVD-3365-CB Finished back, curved top 67" Wide 33" Deep 31" High

FVF-2DWR-CB

Unfinished back 24¼" Wide 28¼" Deep 31" High

С

D FVF-2DWR-CB-F Finished back 24¼" Wide 30" Deep 31" High





Options

• See page 109 for all options

Ensential Desks and Filing Cabinets



Standard Features

- Kneehole = 24½" wide with Pencil drawer
- 2 File drawers
- Pullout on top, each side
- Beveled edge on legs
- Satin Nickel drawer pull T-2



Options

A FVD-2865-EN Unfinished back 67" Wide 28¹/₂" Deep 31" High

B FVD-3365-EN Finished back, curved top 67" Wide 33" Deep 31" High

FVF-2DWR-EN

Unfinished back 24¼" Wide 28½" Deep 31" High

С

D

FVF-2DWR-EN-F

Finished back 24¼" Wide 29¾" Deep 31" High



• See page 109 for all options

Grant DESKS AND FILING CABINETS



Standard Features

- Kneehole = 24½" wide with Pencil drawer
- 2 File drawers
- Pullout on top, each side
- Black Stickley Mission drawer pull X-2



Options

- A FVD-2865-GR Unfinished back 64¼" Wide 28½" Deep 31" High
- B FVD-3365-GR Finished back, curved top 64¹/4" Wide 33" Deep 31" High

- FVF-2DWR-GR Unfinished back
- 21" Wide 28½" Deep 31" High

С

D FVF-2DWR-GR-F

Finished back 21" Wide 30" Deep 31" High





• See page 109 for all options

Kascade Desks and Filing Cabinets



Standard Features

- Kneehole = 24½" wide with Pencil drawer
- 2 File drawers
- Pullout on top, each side
- 1" Black Square knob **R**



Options

• See page 109 for all options

FVD-2865-KS Unfinished back 65" Wide 28¼" Deep 31" High

FVD-3365-KS Finished back,

B

curved top 65" Wide 33" Deep 31" High

FVF-2DWR-KS Unfinished back

Unfinished bad 21¼" Wide 28¼" Deep 31" High

С

D

FVF-2DWR-KS-F

Finished back 21¼" Wide 29½" Deep 31" High



SARATOGA DESKS



Boulder Creek & Kascade TWO-PIECE DESKS

В



Standard Features

- 2 piece Desk
- Kneehole = 24-1/2" W x 25" H
- Pencil Drawer
- Pullout on top, each side of desk = 14" W x 17" D
- Unfinished back
- BC = Ebony inlays and Curved, solid Reversed panel sides
- Hardware = BC = 1" Round black knob U, KS = 1" Square black knob R

Options

• See page 109 for all options



Standard features = 4" deep drawers with drawer stop (prevents drawer falling on desktop), Top Slots = 4½ W x 9¾" D x 5" H Side Slots = 11½ W x 9¾" D x 4¼ H, all dividers removable

	FVD-2865-DT-BC	
А	Desk	Topper
	65" Wide	55" Wide
	27½" Deep	12" Deep
	31" High	17" High

FVD-2865-DT-KS

Desk 65" Wide 28¼" Deep 31" High

B

Topper 53½" Wide 11¼" Deep 17" High

Artesa Four-Piece Backbar



Standard Features

- Solid 4 sided tapered legs
- 2 Adjustable shelves in each section on hutch
- 1 Adjustable shelf behind doors
- Hardware = 1" Round wroght iron knob P-1



Options

• LED touch lighting (warm white) with glass shelves in center hutch

FVBB-2590-HT-A А 90" Wide 24¾" Deep 84" High



FVBB-2590-A 24¾" Deep

See page 148 for dimensional layout.

Artesa L Desk

FVD-7872L-A 78" Wide Left Side 72" Wide Right Side 30" Deep 31" High

Standard Features

- Solid 4 sided tapered legs
- Keyboard Pullout Drawer on left side and pencil drawer on right
- 1 file drawer on each side
- Pullout on top, each side
- Wrought Iron drawer pull Hardware **P2**



Options

- Reverse sides = No up-charge
- Unfinished back
- See page 109 for all options

See page 148 for dimensional layout.

Finished back

Featured standard pullout drawer

А

Boulder Creek L DESK

FVD-7872L-BC 78" Wide Left Side 72" Wide Right Side 30" Deep 31" High

Standard Features

- Ebony inlays
- Finished back
- Keyboard Pullout Drawer on left side and pencil drawer on right
- Curved solid raised panel sides
- 1 file drawer each side
- Pullout on top, each side
- 1" Black knob Hardware U



Options

 Reverse sides = No up-charge

HOME

А

- Unfinished back
- See page 109 for all options

See page 148 for dimensional layout.



Featured keyboard pullout drawer

Boulder Creek L DESK

FVD-7878L-HT-BC-3PC

Desk - 78" Wide Left Side 78" Wide Right Side 30" Deep 31" High Hutch - 72¼" W x 16½ D x 48¾ H

В

FVD-7878L-BC

Desk - 78" Wide Left Side 78" Wide Right Side 30" Deep 31" High

See page 149 for dimensional layout.



В

А

Desk Standard Features

- 1 File Drawer
- Pull out on top, each side
- Pencil Drawer on right side and Keyboard Pullout Drawer on left side = 24"W x 15" D x 2½" H
- Kneehole = 231/2" x 25" H both sides
- Unfinished back on left side and finished back on right side
- Grommet in top (Hutch side)
- Hardware = 1" round black knob **U**

Hutch Standard Features

- Soft close (concealed hinge) doors
- Dimmable LED touch lighting (warm white) in work area and open shelf area
- 1 Adjustable shelf in each section on top and 2 Adjustable shelves behind side door
- Work Area = 471⁄4 "W x 13" D x 22" H

Options

- Reverse sides = No Upcharge
- **B** = Finished back on left side of desk
- See page 109 for all options

Grant L DESK

Desk Standard Features

- 1 File Drawer each side
- Pull out on top, each side
- Pencil Drawer on right side and Keyboard Pullout Drawer on left side = 24" W x 15" D x 2½" H
- Kneehole Area = 301/2"W x 25" H both sides
- Unfinished back on left side and finished back on right side
- Grommet in top (Hutch side)
- Hardware = 1¼" Black Stickley Mission Knob X-1 and black Stickley Mission Drawer Pull X-2

Hutch Standard Features

- Soft close (concealed hinge) doors
- Dimmable LED touch lighting (warm white) in work area and open shelf area
- 1 Adjustable Shelf in each section on top and 2 adjustable shelves behind side door
- Work Area = 47¼" W x 13" D x 22" H

Options

- Reverse sides = No Upcharge
- B= Finished back on left side of desk
- See page 109 for all options

FVD-7878L-HT-GR-3PC Desk - 78" Wide Left Side 78" Wide Right Side

30" Deep 31" High Hutch -72¼" W x 16½" D x 48¾ H

- R
- FVD-7878L-GR Desk - 78" Wide Left Side

78" Wide Right Side 30" Deep 31" High

See page 149 for dimensional layout.



А

В

Wictorian 4-Piece Desk

Standard Features

- Drawer Bank with 3 drawers (1 file drawer) on each side
- Keyboard Pullout Drawer on wall side
- Solid raised front and panel sides
- Pencil drawers 2 in center kneehole, 1 in outside kneehole
- Grommet on desktop (Hutch side)
- Dimmable LED Touchlighting in work area and open shelf area
- Soft close (concealed hinge) doors
- 2 Adjustable shelves behind wood doors, 1 adjustable glass shelf in center
- 1¼" Diameter round knob Hardware A-1

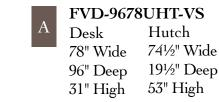


Options

- Reverse sides = No up-charge
- Omit Touchlight
- Desk Base only = FVD-9678U-VS 3 piece
- See page 109 for all options

See page 150 for dimensional layout.





А

Finished back is standard

Artesa, Boulder Creek & Kascade LATERAL FILE CONSOLES









FVLC-063-A 63" Wide 19¾" Deep 36" High

- FVLC-063-BC 63" Wide 19¾" Deep 31" High
- FVLC-063-KS С 63" Wide 19¾" Deep 31" High

FVL-2144-A D 435/8" Wide 20¾" Deep 36" High

Standard **Features**

- Soft close (concealed hinge) doors
- Ebony inlays in Boulder Creek
 - 1 Adjustable shelf behind doors
 - 2 Lateral File drawers
 - Full-extension slides
 - Hardware Artesa = P-1, P-2 Boulder Creek = U Kascade = \mathbf{R}



Options

E

• Boulder Creek and Kascade consoles can be made 36" tall add **36**" behind code See page 109 for options

FVL-2144-BC 44" Wide 20¾" Deep 31" High

ptions & eat



Texas star handcrafted leaded glasswork: clear glass enhanced with Texas star bevel cluster **Code = LGTS**



Clear beveled glass



Mission handcrafted leaded glasswork: Smoked glass enhanced with clear bevel cluster **Code = LGM**



Speaker cloth



Hoosier Heritage Handcrafted leaded glasswork: Smoked glass, enhanced with clear bevel cluster in center **Code = LGH**



Tulip handcrafted leaded glasswork Water glass enhanced with mission caramel and green tulip design + beveled glass Code = LGTU



Arts & Crafts handcrafted leaded glasswork. Clear water glass enhanced with mission caramel and green accent pieces Code = LGAC



Modesto handcrafted leaded glasswork. Antique glass enhanced with mission caramel and red accent pieces **Code=LGMD**

ullions ons

Nothing gives our solid wood furniture the finishing touches like artistically designed leaded glass door inserts or hand-applied mullions in a variety of straight, curved or arched themes. Clear beveled glass, speaker cloth, seedy glass or water glass are other insert options.



Mullion Door Code – **MLMM**



Mullions Door Code – **MLHH**



Mullions Door Code – **MLKS**



Mullions Door code – **MLVS**



Mullions Door code – **MLOCS**



Mullions Door code – **MLCN**



Mullions Door Code – **MLAC**



Seedy glass



Water glass

Special Note: All remotes work through glasswork on this page.

Hardware ecorative a



A-I	К-40-В	1'/4" Diameter round wood knob
A-2	K-40-C	11/2" Diameter round wood knob
B-1	K-50-B	11/4" Square Pyramid wood knob
B-2	K-50-C	11/2" Square Pyramid wood knob
C-1	11-LP	11/8" Low Profile round wood knob
C-2	17-LP	1³/4" Low Profile round wood knob
D	K-53-B	11/4" Square Pyramid Black knob
Е	1950-BN	1¹/₄" Black Nickel knob
F-1	53471-WN	1 ¹ /4" Weathered Nickel knob
F-2	53470-WN	Weathered Nickel drawer pull
G-1	1581-ORB	1 ¹ /4" Oil Rubbed Bronze knob
G-2	1580-ORB	Oil Rubbed Bronze drawer pull
H-2	077-BK	Black Mission door pull

1-1 595-SN 1-2 595-96-SN 595-DBAC J-1 595-96-DBAC J-2 4454-WID K-1 K-2 4453-WID 552 L-1 553 L-2 M-1 552-ORB M-2 553-ORB O-1 53005-G10

D-570-W

D-521-W

P-1

P-2

1¼" Satin Nickel drawer pull 1¼" Oil Rubbed Bronze knob Oil Ribbed Bronzedrawer pull 1¹/₈" Wrought Iron square knob Wrought Iron cup pull Black door pull Black drawer pull Oil Rubbed Bronze door pull Oil Rubbed Bronze drawer pull 1¹/₄" Satin Nickel round knob 1" Wrought Iron knob

Wrought Iron drawer pull

Q-2 K155-96DBAC D-524 S-1 107-DBAC 3899-DBAC S-2 T-1 525-SN T-2 525-96-SN 1217-MB W-1 4425-WI W-2 4424-WI X-1 D942-BL X-2 D925-BL Y-1 4655-SN

R

U

Antique Copper drawer pull 1" Black square knob 1¹/₄" Oil Rubbed Bronze knob Oil Rubbed Bronze drawer pull 1" Satin Nickel knob Satin Nickel drawer pull 1" Black knob 1¹/₄" Wrought Iron knob Wrought Iron drawer pull 1¼" Black Stickley Mission Knob Blk Stickley Mission drawer Pull 5" Satin Nickel Pull

DIMENSIONAL

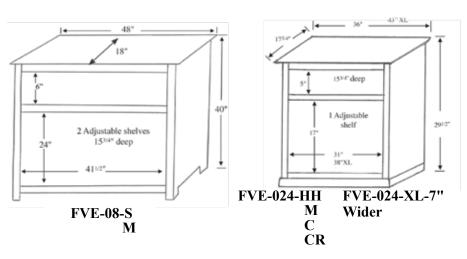


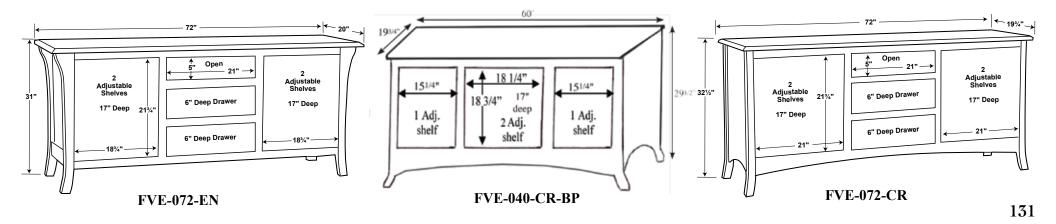
See below for Dimensional Layouts

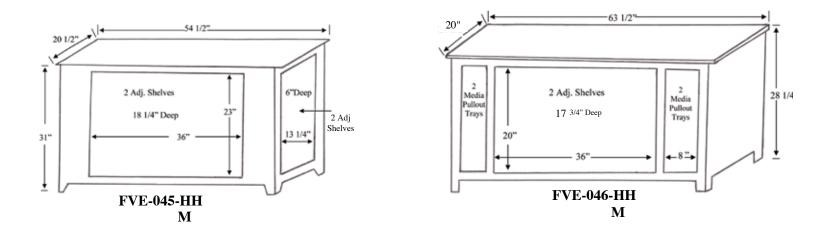
No details have been forgotten when preparing for your furnishing purchase. This section has all the dimensions for consoles, cabinets and large wall units needed for reference when selecting and ordering.

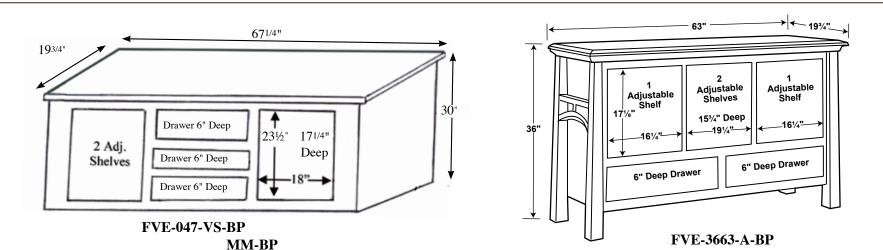
Hails

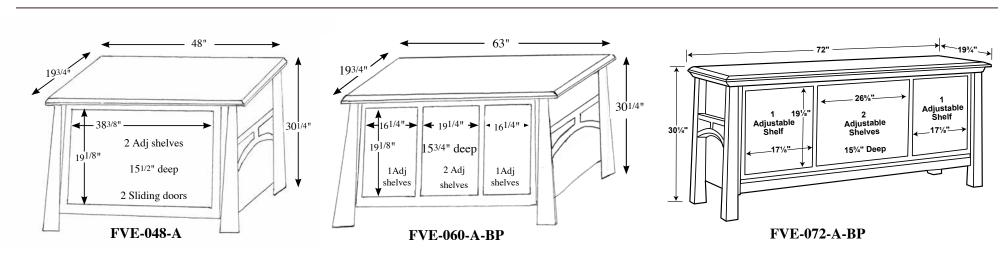


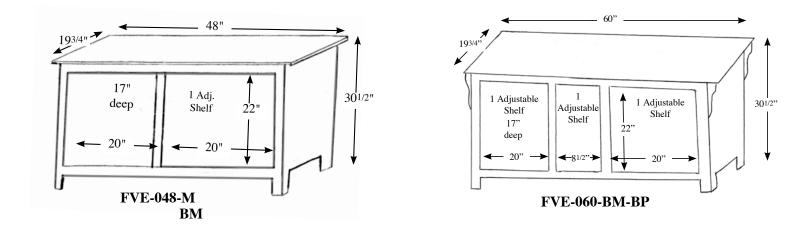


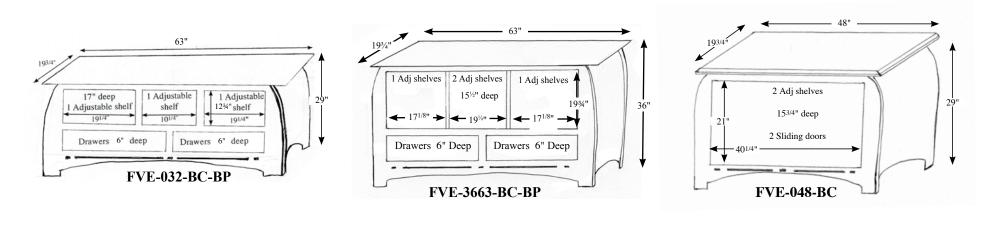


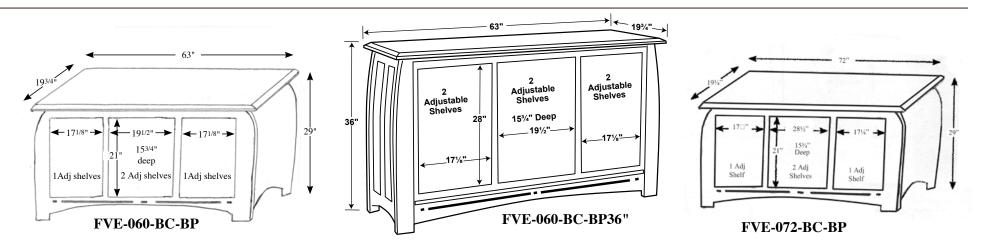


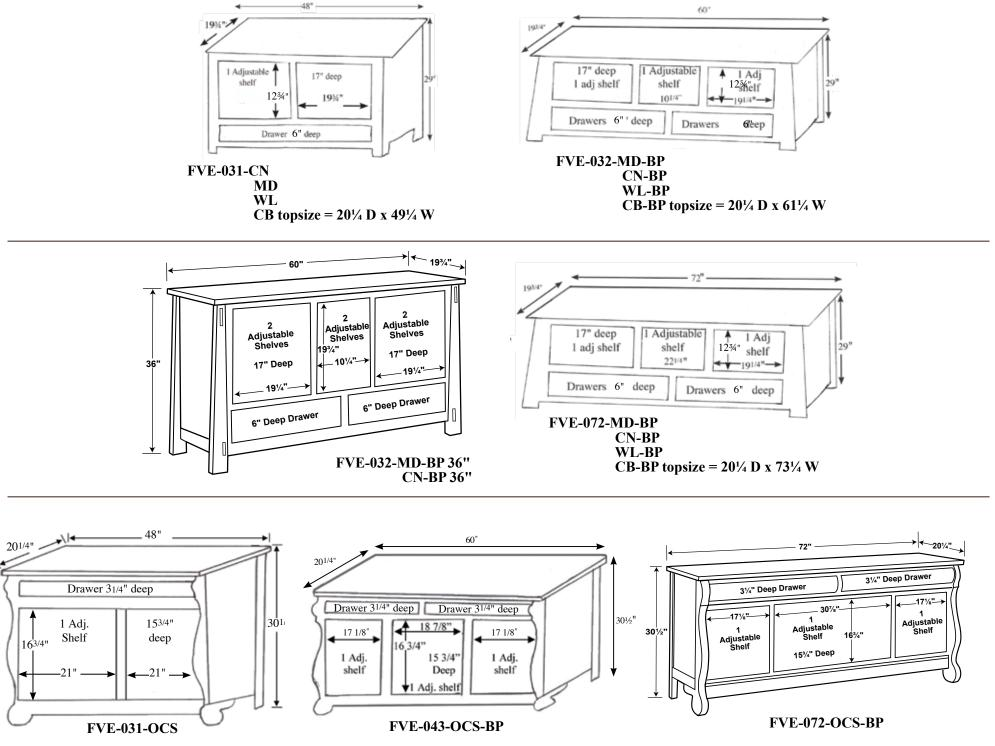


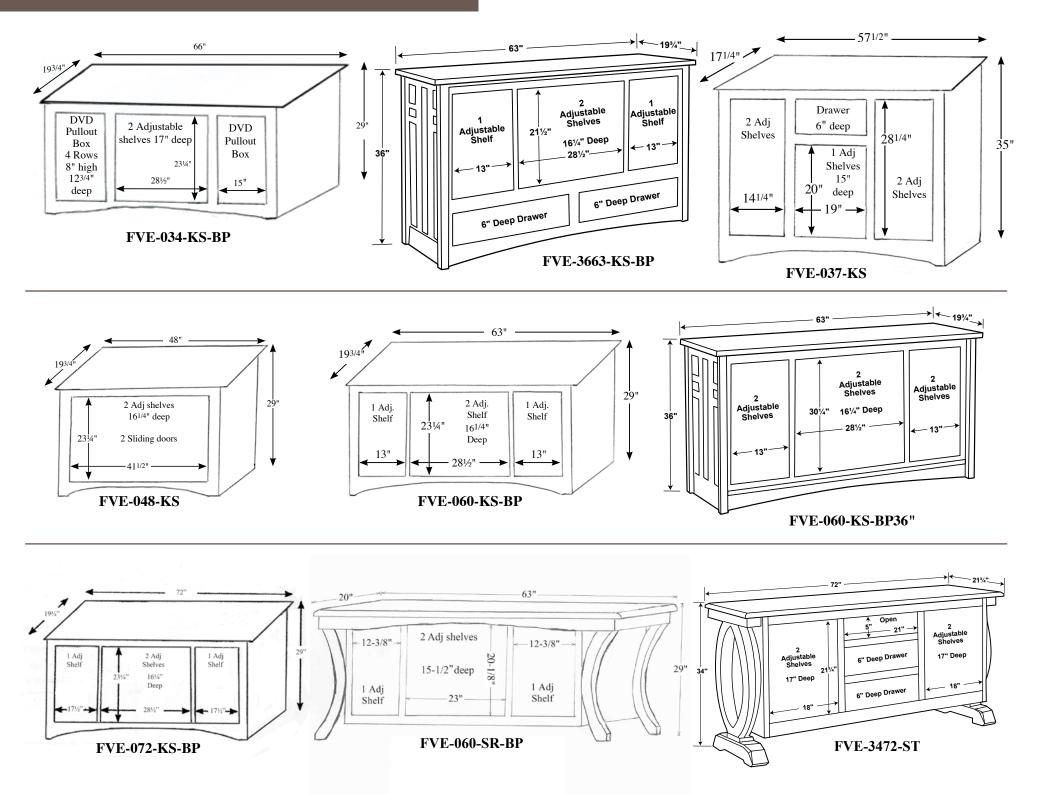


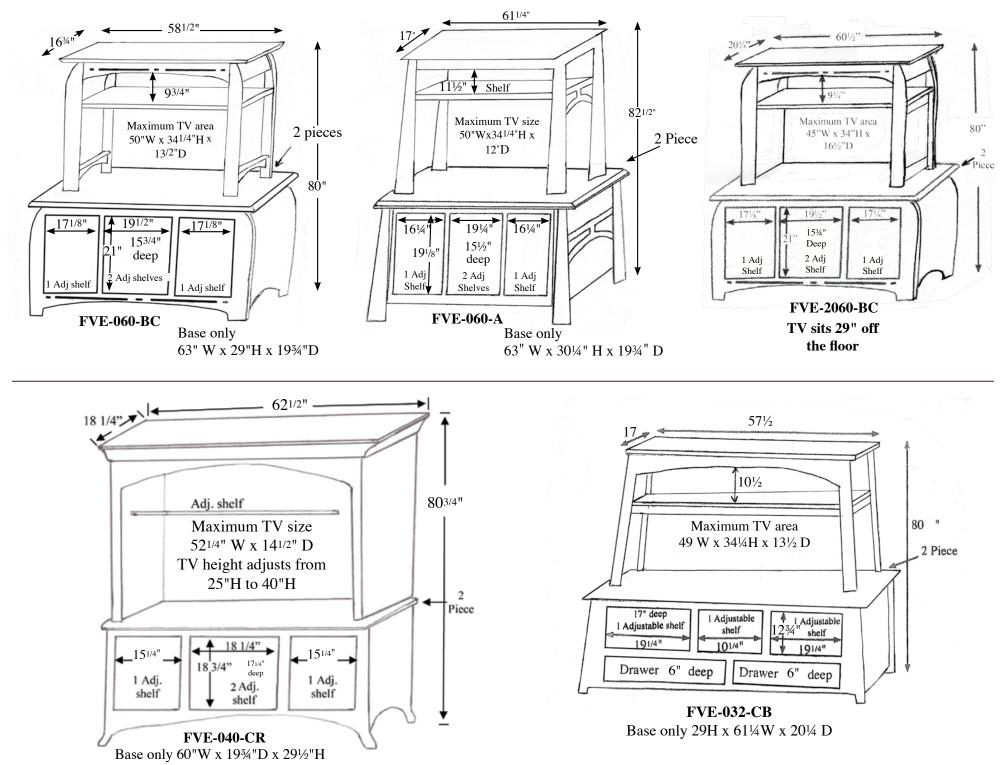




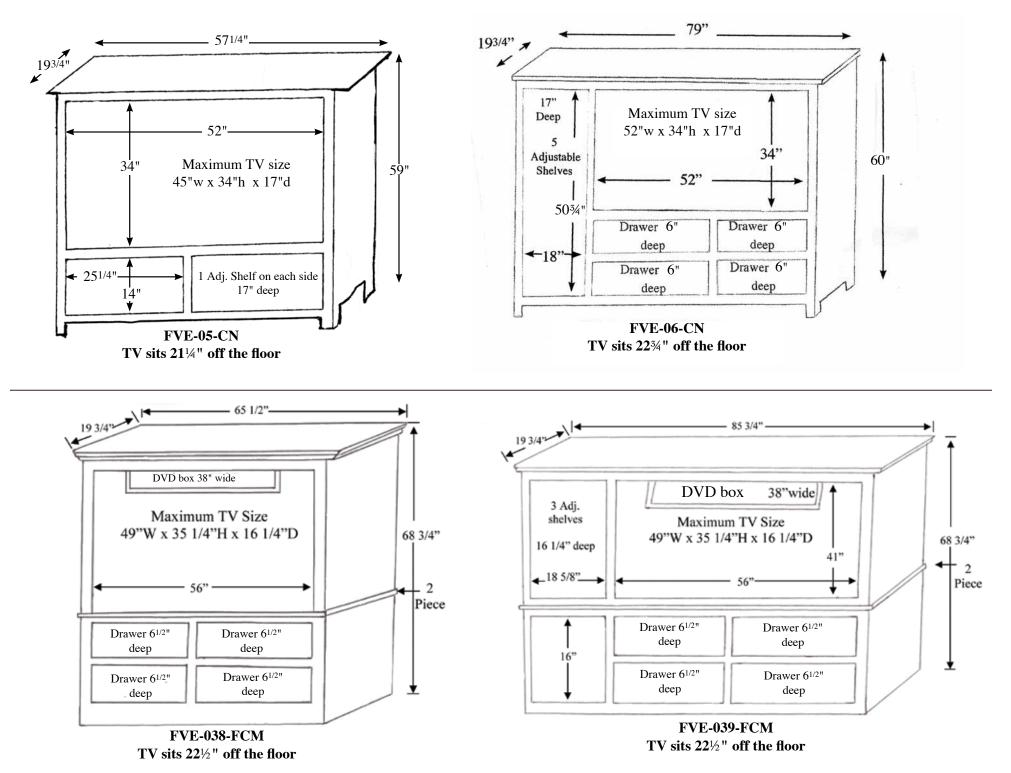




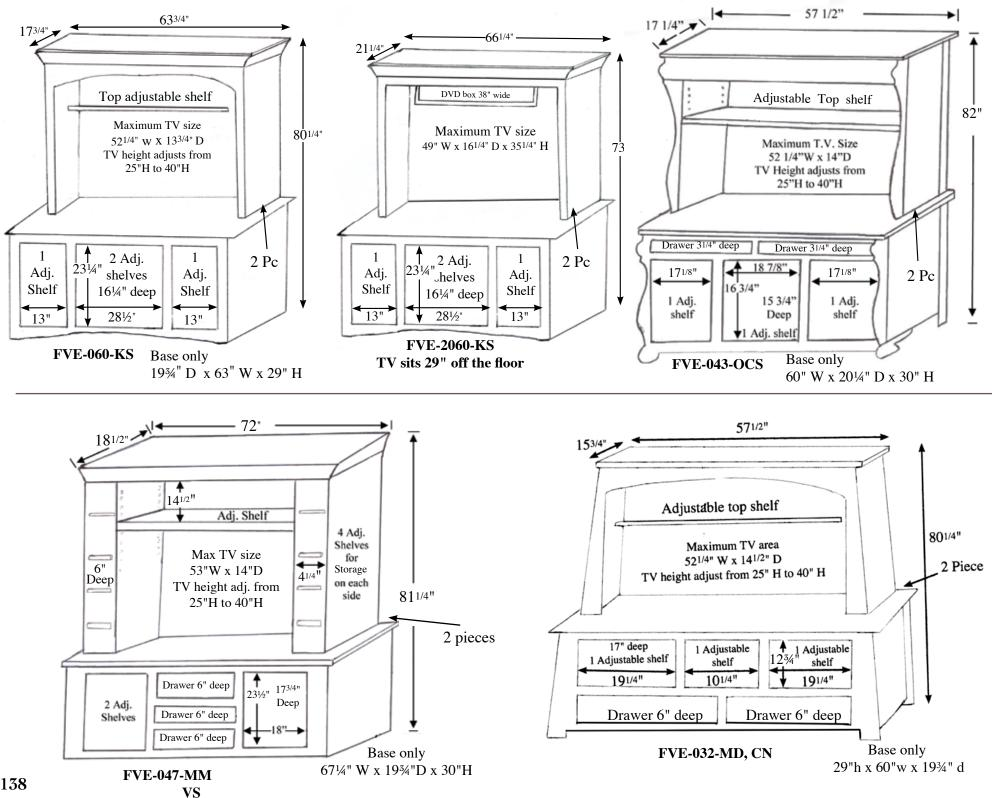




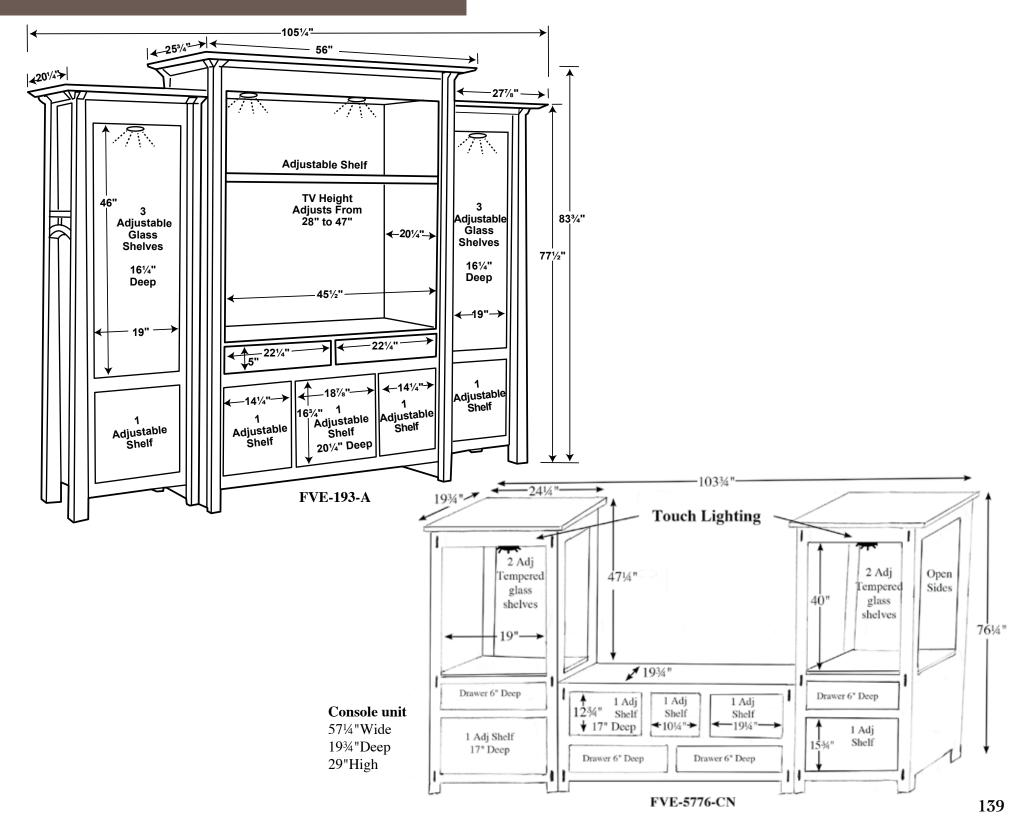
STANDS | CABINETS | CONSOLES



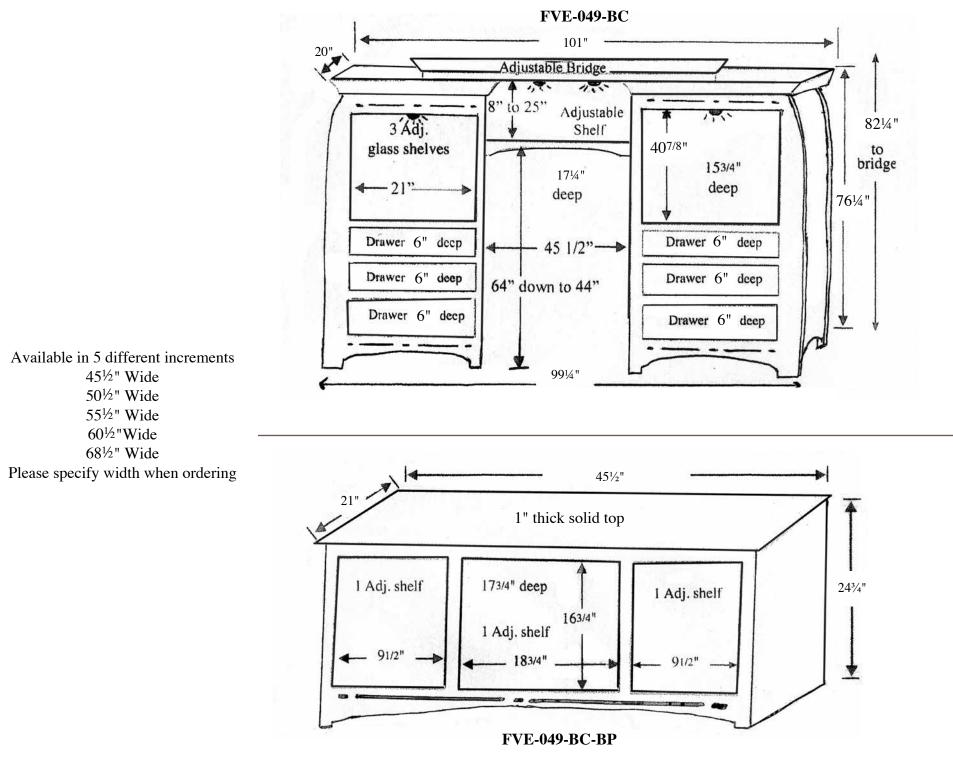
137



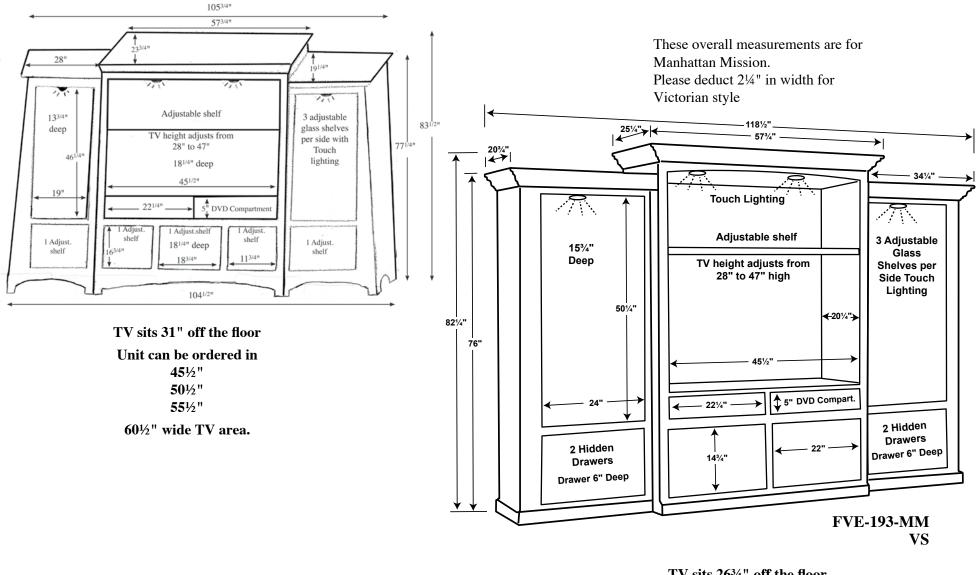
LARGE MEDIA CABINET SETS



LARGE MEDIA CABINET SETS



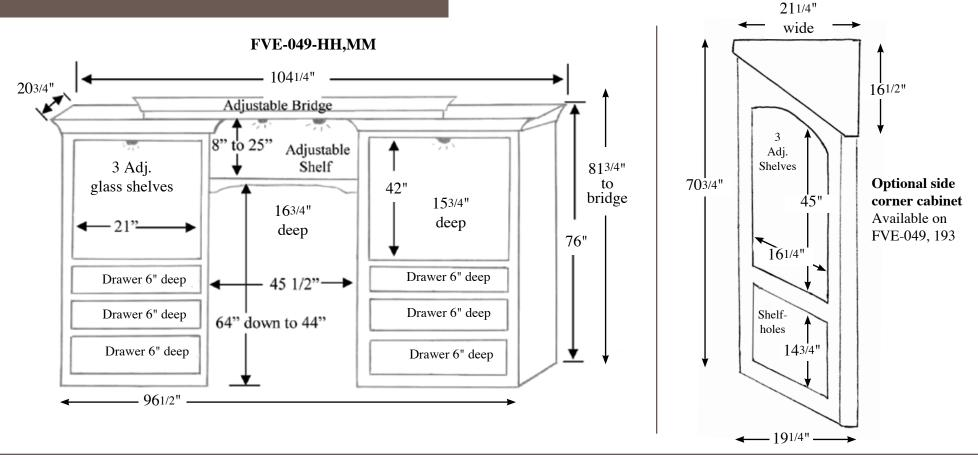
LARGE MEDIA CABINET SETS



FVE-193-CB

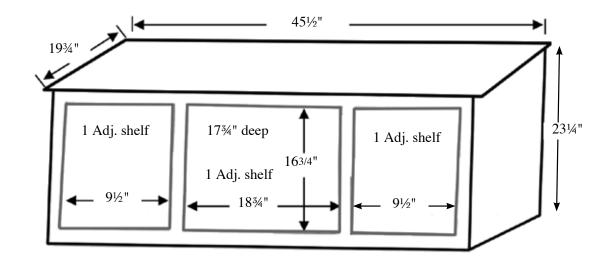
TV sits 26¾" off the floor Unit can be ordered in 45½" 50½" 55½" 60½" wide TV area.

LARGE MEDIA CABINET SETS



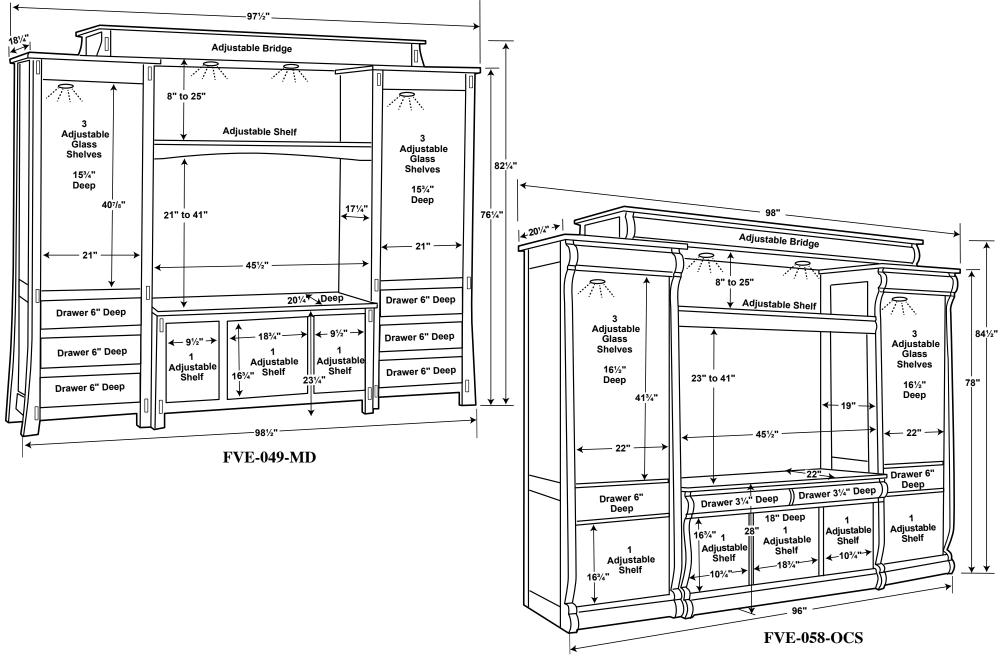
These overall measurements are for Manhattan Mission. Please deduct 2¼" in width for Hoosier Heritage

FVE-049-HH-BP,MM-BP

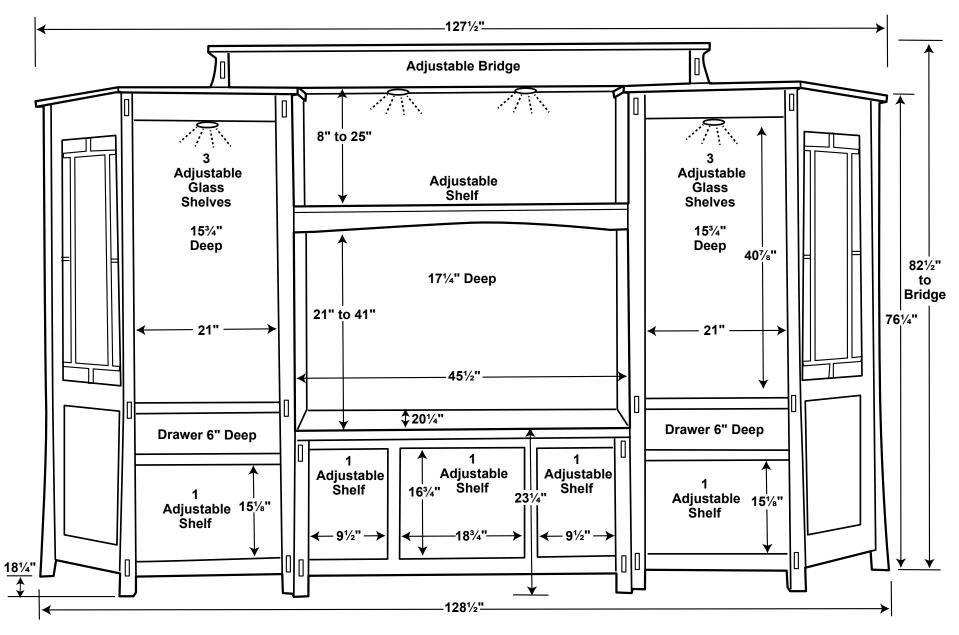


Hoosier Heritage and Manhattan Mission consoles have same dimensions Available in 45½", 50½", 55½", 60½", 68½" wide Height stays the same

LARGE MEDIA CABINET SETS

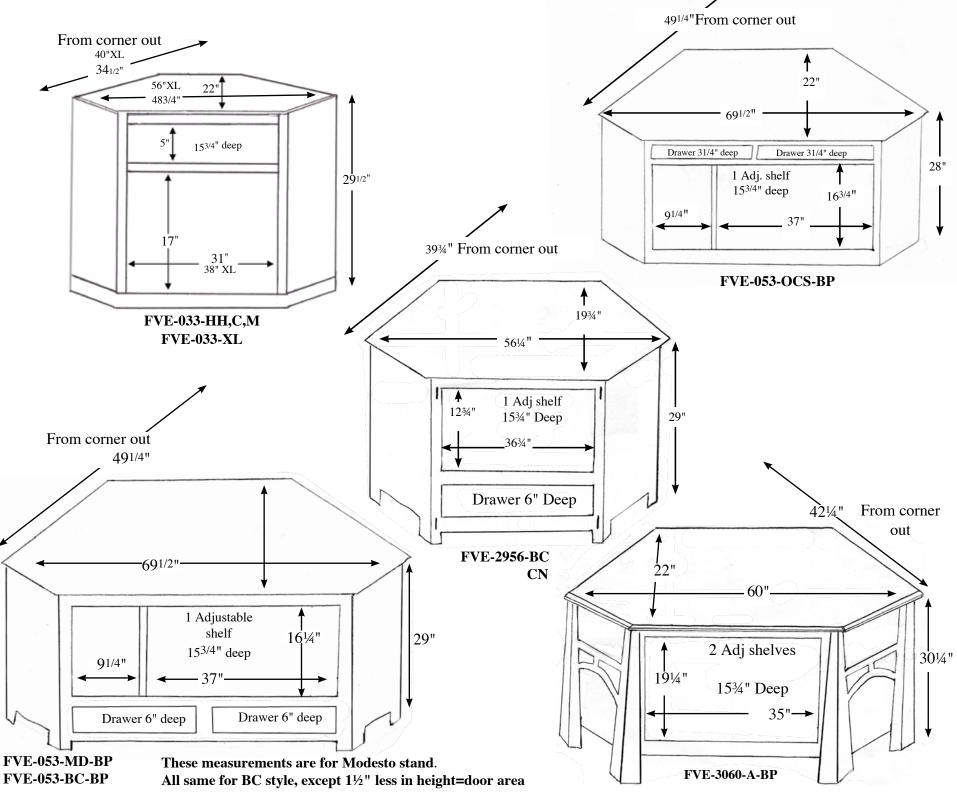


Available in 45½", 50½", 55½", 60½" and 68½" wide. Height stays the same

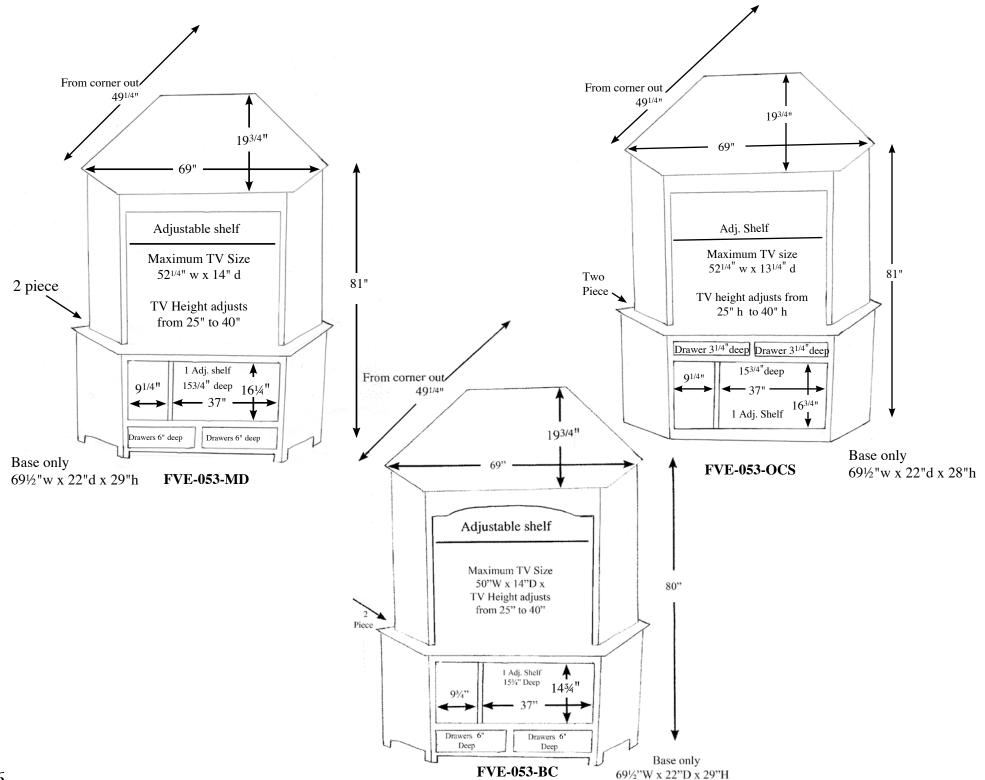


FVE-051-MD

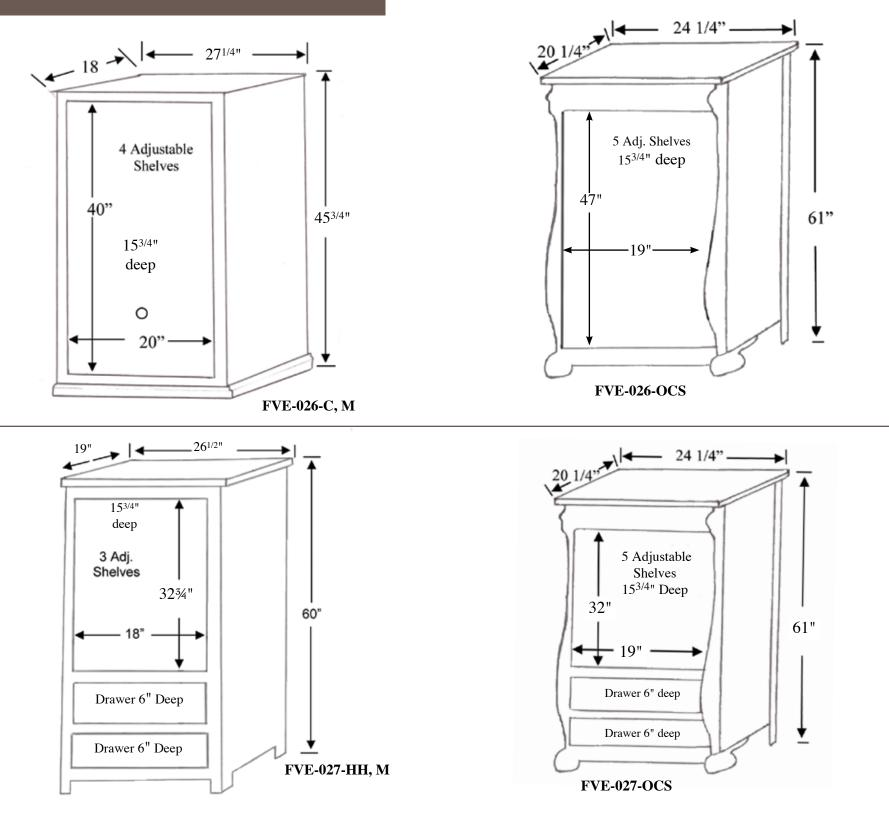
CORNER CONSOLES & HUTCHES



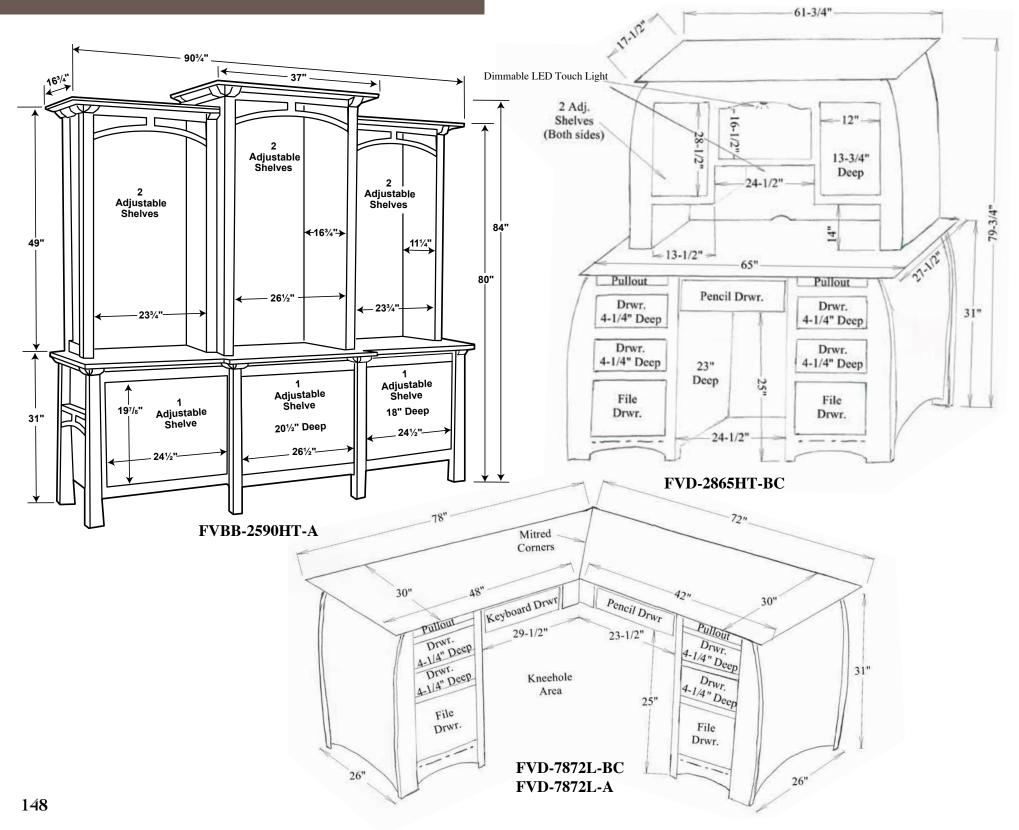
CORNER CONSOLES & HUTCHES



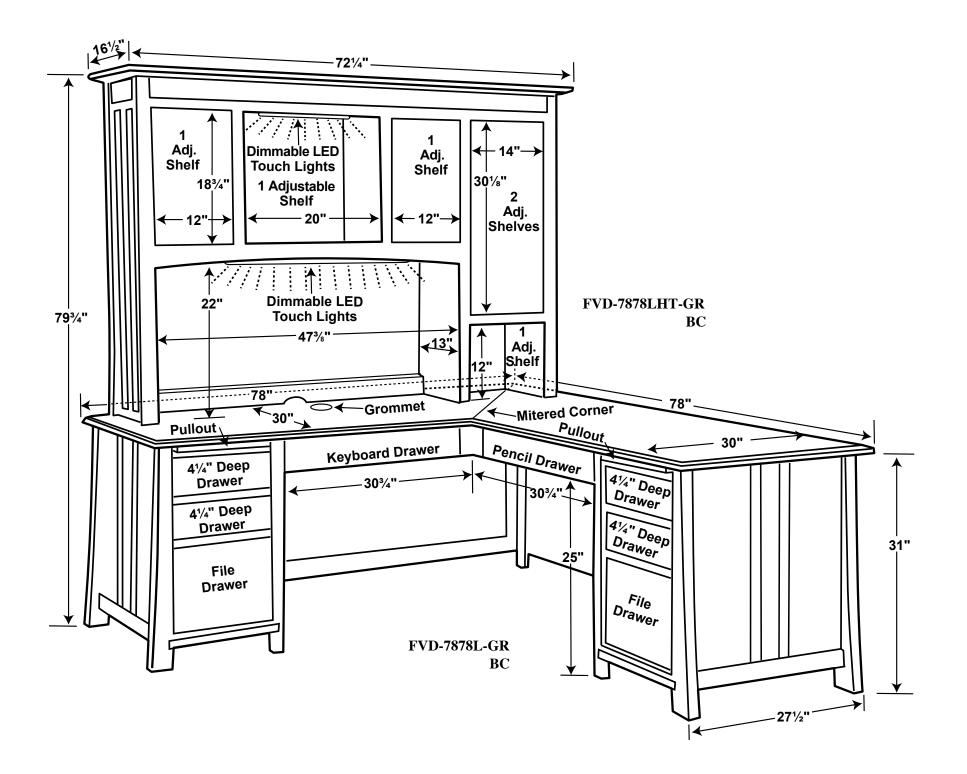
STEREO CABINETS



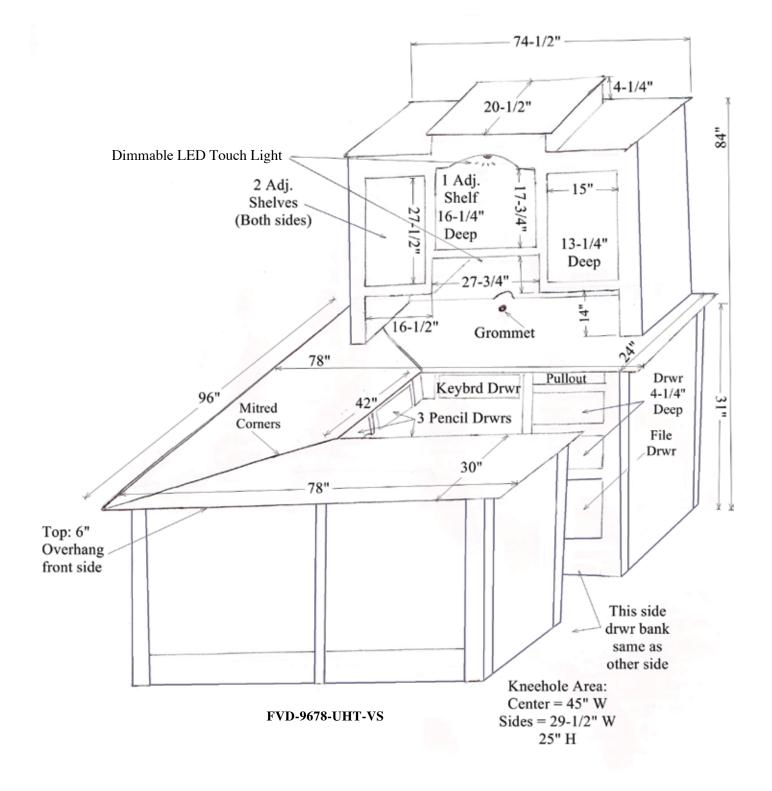
BACKBAR, 2 PIECE DESKS AND L DESKS



3 PIECE L DESKS BOULDER CREEK AND GRANT



4-PIECE DESKS









FORKS VALLEY WOODWORKING